CODE

PART NAME AND PART NUMBER

CODE

PART NAME AND PART NUMBER

PARTS PACKAGES

1-01-1	GUARD and CUSHION	1-10-1	Cont'd
	PACKAGE, FRONT	}	LAMP PACKAGE,
	BUMPER Part No. 2421 697		BACK-UP Part No. 2426 441 Consists of:
	Consists of: 2 Guard, w/Cushion		2 - 151 576 Bulb
	2 Lockwasher	ļ	1 Cable, Switch Feed
	2 Nut	į	2 Insulator, Wiring Terminal
	2 - 120 395 Plainwasher	<u> </u>	2 - 172 335 Screw, Switch and Bracket
			Mounting
	GUARD and CUSHION		2 Socket, Lamp 1 Switch, w/Bracket
	PACKAGE, Front BUMPER Part No. 2421 698	1	1 Wiring, Lamp
	Consists of:	į	
	2 Bolt]	LAMP PACKAGE,
	2 Guard, w/Cushion	1	BACK-UP Part No. 2426 442
	2 Lockwasher		Consists of:
	CILLED A CHARTON		2 - 151 576 Bulb
	GUARD and CUSHION	}	1 Cable, Lamp 1 Clip, Lamp Wiring
	PACKAGE, REAR BUMPER Part No. 2421 696		1 Clip, Lamp Wiring
	Consists of:	ł	1 - 1302 807 Gasket, Switch Mounting
	2 Guard, w/Cushion	ļ	2 - 2422 640 Lamp
	2 Lockwasher		4 Nut, Lamp Mounting
	2 Nut	}	2 - 2426 243 Socket, Lamp
	2 - 120 395 Plainwasher		1 - 2258 404 Switch 1 Wiring, Lamp
	GUARD and CUSHION	}	1 Wiring, Engine
	PACKAGE, REAR	1	1 Wiring, Switch
	BUMPER Part No. 2421 699		-
	Consists of:		LAMP PACKAGE,
	2 Bolt		BACK-UP Part No. 2426 443
	2 Guard, w/Cushion		Consists of: 2 - 151 576 Bulb
	4 Lockwasher 2 Nut		1 Cable, Switch Feed
	4 - 120 395 Plainwasher		1 Cable, Lamp
			1 Clip, Lamp Wiring
		}	1 Clip, Lamp Wiring
1-09-1	LAMP PACKAGE,		2 - 2422 640 Lamp
	PARKING BRAKE		4 Nut, Lamp Mounting 2 - 172 335 Screw, Switch Mounting
	INDICATOR Part No. 2291 664 Consists of:		2 - 2426 243 Socket
	1 - 2291 091 Bracket, Switch Mounting	}	1 Switch
	1 - 120 151 Fuse	İ	1 Wiring, Lamp
	1 Lamp, Complete	1	
	1 Nut, Switch Mounting		LAMP PACKAGE,
	1 Screw, Bracket Mounting	1	BACK-UP Part No. 2426 444 Consists of:
	1 - 2291 852 Switch 1 Nut, Switch Mounting		1 - 1302 807 Gasket, Switch Mounting
	1 ivat, owiten woulding		2 Insulator, Wiring Terminal
			2 - 2244 042 Lamp
1-10-1	LAMP PACKAGE,		4 - 274 531 Screw, Lamp Mounting
	BACK-UP Part No. 2426 440		1 - 2258 404 Switch
	Consists of:		1 Wiring, Engine 1 Wiring, Lamp
	2 - 151 576 Bulb 1 - 1302 807 Gasket Switch Mounting		1 Wiring, Lamp 1 Wiring, Switch
	1 - 1302 807 Gasket, Switch Mounting 2 Insulator, Wiring Terminal		1 withig, bwitch
	2 Socket, Lamp		LAMP PACKAGE,
	1 - 2258 404 Switch		BACK-UP Part No. 2426 445
	1 Wiring, Engine		Consists of:
	1 Wiring, Lamp		1 Cable, Switch Feed
	1 Wiring, Switch		2 Insulator, Wiring Terminal
			(Pkg. Cont'd)
		1	



^{*} Indicates use as required.

* Indicates change or addition.

B Indicates parts not listed in any previous parts book.

CODE	PART NAME AND PART NUMBER	CODE	PART NAME AND PART NUMBER
10-1	(Cont'd)	1-10-1	Cont'd
	2 - 2244 042 Lamp		1 Cable, Switch Feed
	4 Screw, Lamp Mounting		1 - 2244 914 Lamp, Right
	2 - 172 335 Screw, Switch Mounting		1 - 2244 915 Lamp, Left 4 - 6023 097 Nut and Seal, Mounting
	1 Switch		
	1 Wiring, Lamp		2 - 172 335 Screw, Switch Mounting 1 Switch
	T AND DACKACE		1 Wiring, Lamp
	LAMP PACKAGE, BACK-UP Part No. 2426 446		i withing, bamp
	Consists of:	į	LAMP PACKAGE,
	2 - 151 576 Bulb		BACK-UP Part No. 2426 4
	2 Clip, Lamp Wiring		Consists of:
	1 - 1302 807 Gasket, Switch Mounting	{	2 - 151 576 Bulb
	1 - 2422 656 Lamp, Right	ĺ	1 - 1302 807 Gasket, Switch Mounting
	1 ~ 2422 657 Lamp, Left	}	2 Socket and Cable
	4 - 6023 420 Screw and Washer, Lamp		1 - 2258 404 Switch
	Mounting	ļ	1 Wiring, Engine
	2 Socket and Cable		1 Wiring, Switch
	1 - 2258 404 Switch		
	1 Wiring, Engine		LAMP PACKAGE,
	1 Wiring, Lamp		BACK-UP Part No. 2426 8
	1 Wiring, Switch		Consists of:
			2 - 151 576 Bulb
	LAMP PACKAGE,		2 - 172 335 Screw
	BACK-UP Part No. 2426 447		1 Switch
	Consists of:		1 Wiring
	2 - 151 576 Bulb		
	1 Cable, Switch Feed		TOUT DACWACE
	2 Clip, Lamp Wiring	1-13-1	LIGHT PACKAGE,
	1 - 2422 656 Lamp, Right		UNDERHOOD Part No. *2427 5 Consists of:
	1 - 2422 657 Lamp, Left	ł	1 151 578 Bulb
	2 - 172 335 Screw, Switch Mounting		1 - 2097 279 Switch
	2 Socket and Cable		1 Bracket
	1 Switch 1 Wiring, Lamp	1	1 Socket, w/Cable
	2 Cover, Socket	ł	3 Screw
	4 - 6023 420 Screw, Lamp Mounting		
	4 - 0020 420 belew, Damp Mounting	1	
	LAMP PACKAGE,	1-14-4	LAMP PACKAGE, MAP
	BACK-UP Part No. 2426 449		AND COURTESY Part No. 2291 8
	Consists of:	}	Consists of:
	2 - 151 576 Bulb		1 - 151 578 Bulb
	1 Cable, Switch Feed		1 Lamp
	2 - 172 335 Screw, Switch Mounting		2 Screw, Mounting
	2 Socket and Cable	}	1 Wiring
	1 Switch		
			LAMP PACKAGE,
	LAMP PACKAGE,		COURTESY Part No. 2291 8
	BACK-UP Part No. 2426 450		Consists of:
	Consists of:		2 - 142 453 Bulb
	2 - 151 576 Bulb		2 Bracket, Socket Mounting
	1 - 1302 807 Gasket, Switch Mounting		2 Screw, Bracket Mounting
	1 - 2244 914 Lamp, Right		1 Socket, w/Wires
	1 - 2244 915 Lamp, Left		2 Speed-Nut, Bracket
	4 - 6023 097 Nut and Seal, Mounting		Mounting
	1 - 2258 404 Switch		
	1 Wiring, Engine		
	1 Wiring, Lamp	1-19-1	LAMP PACKAGE, GLOVE
	1 Wiring, Switch		BOX Part No. 2291 7
	Y ABATE TO A COST A COST	}	Consists of:
	LAMP PACKAGE,	1	1 - 152 244 Bulb
	BACK-UP, Part No. 2426 451	1	1 Bracket
	Consists of:		1 Lamp, w/Switch
	2 - 151 576 Bulb	[1 Screw
	(Pkg. Cont'd)	1	





		CODE PART NAME AND PART NUMBER
CODE	PART NAME AND PART NUMBER	CODE PARI NAME AND PARI NUMBER
1-21-1	CLOCK PACKAGE Part No. 2290 757	1-26-1 Cont'd
	Consists of: 1 Cable	4 - 6012 068 Screw, Bracket and Brace 2 - 6010 019 Screw, Drive Mechanism
	1 Clock	Mounting
	1 Fuse	2 Sleeve, Return Hose
	1 Knob	1 - 1885 974 Switch, Brake
	1 Nut	1 - 120 392 Washer, Accelerator Mounting
	CLOCK PACKAGE Part No. 2291 690 Consists of:	1 - 1972 906 Washer, Reset Button 1 Wiring, Engine
	1 Cable	Compartment
	1 Clock	1 - 2291 384 Wiring, Instrument Panel
	1 Fuse	ATIMOMATIC DILOT
	1 Knob 1 Nut	AUTOMATIC PILOT PACKAGE Part No. 2291 90
	1 - 22 1944	Consists of:
	CLOCK PACKAGE Part No. 2291 780	1 - 1858 936 Ball Stud, Drive
	Consists of:	Mechanism Accelerator Rod Mounting
	1 Clock 1 Fuse	1 Bolt, Brake Switch Lever Mounting
	1 Knob	1 - 2201 082 Brace, Drive Mechanism Mounting
00.1	1 Nut	1 - 2071 075 Bracket, Brake Switch
-26-1	AUTOMATIC PILOT PACKAGE Part No. 2291 905	Mounting 1 - 2201 080 Bracket, Drive Mechanis
	Consists of:	Mounting
	1 - 1858 936 Ball Stud, Drive Mechanism	1 - 2258 859 Button, Reset
	Accelerator Rod Mounting	1 Cable, Drive Mechanism
	1 - 2291 240 Bezel 1 Bolt, Brake Switch Lever	Speedometer 1 - 2290 966 Cable, Transmission to
	Mounting 1 - 2123 515 Brace, Drive Mechanism	Drive Mechanism 1 Clip, Cable
	Mounting	1 Clip, Odometer Reset Cal 1 - 2198 361 Collar, Dial Mounting
	1 - 2071 075 Bracket, Brake Switch Mounting	1 Control
	1 - 2123 513 Bracket, Drive Mechanism Mounting	1 Pin, Cotter, Accelerator Rod
	1 Button, Reset	1 - 2197 156 Dial
	1 Cable, Drive Mechanism to	1 - 2201 764 Hose, Pressure
	Speedometer	1 Hose, Return
	1 - 2290 966 Cable, Transmission to Drive Mechanism	1 Insulator, Title Lamp Terminal
	1 Control	1 - 2258 858 Knob
	1 Pin, Cotter, Drive	1 - 2257 272 Lamp, Title
	Mechanism	1 Lamp, w/Power Antenna Switch, Map and Courte
	1 Dial 1 - 2201 764 Hose, Pressure	1 - 2257 273 Lens, Title Lamp
	1 - 2201 764 Hose, Pressure 1 Hose, Return	1 - 2071 076 Lever, Brake Switch
	1 - 1887 798 Knob, Control	1 Mechanism, Drive
	1 Lamp	1 - 2122 266 Nut, Brake Switch Lever
	1 Lever, Brake Switch	Mounting
	1 Mechanism, Drive	1 - 1886 313 Nut, Brake Switch Mountin
	1 Nut, Bezel Mounting 1 - 1886 313 Nut. Brake Switch Mounting	1 Nut, Control Mounting 1 Nut, Drive Mechanism
	1 - 1886 313 Nut, Brake Switch Mounting 1 Nut, Control Mounting	Accelerator Rod Mountin
	1 - 2076 232 Nut, Drive Mechanism Mounting	1 - 2076 232 Nut, Drive Mechanism Mounting
	1 - 2122 266 Nut, Lever Mounting	1 Pin, Sleeve Gauge
	1 Nut, Accelerator Rod	1 Rod, Drive Mechamism
	1 Pin, Sleeve Nut	Accelerator
	1 Rod, Drive Mechanism	4 - 6012 068 Screw, Drive Mechanism
	Accelerator 2 - 2256 702 Screw, Dial Mounting	Bracket and Brace Mounting

* Indicates use as required.

Printed in U.S.A.

B Indicates parts not listed in any previous parts book.

^{*} Indicates change or addition.

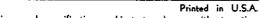
CODE	PART NAME AND PART NUMBER	CODE	PART NAME AND PART NUMBER
1-26-1	Cont'd 2 - 6010 019 Screw, Drive Mechanism	1-42-1	Cont'd POWER BRAKE PACKAGE Part No. 2421 774
	Mounting 1 Sleeve, Return Hose		Consists of: 1 Power Brake Assembly
	1 - 1885 974 Switch, Brake)	1 - 2401 862 Gasket, Mounting
	1 - 120 392 Washer, Accelerator Rod		1 - 2201 905 Tank, Vacuum
	Mounting		2 - 2076 232 Nut, Vacuum Tank
	1 - 1972 906 Washer, Reset Button		1 - 2074 934 Valve, Check 1 - 1944 154 Connector, Hose
	1 Wiring, Engine Compartment	Į	1 Hose, Vacuum
	1 - 2291 951 Wiring, Instrument Panel	[1 Hose, Vacuum
		ļ	1 Hose, Vacuum
1-30-1	LAMP PACKAGE, TRUNK Part No. *2427 537		6 - 448 797 Clamp, Hose 1 - 2074 965 Gasket, Master Cylinder
	Consists of: 1 - 151 578 Bulb	[1 Piston, Master Cylinder
	1 Insulator, Socket	ļ	4 - 120 376 Nut, Master Cylinder
	1 Screw, Lamp Switch	ĺ	Mounting
	Mounting Bracket	[4 ~ 120 214 Washer, Master Cylinder Mounting
	1 Socket, w/Cable 1 - 2097 279 Switch	[1 - 2421 303 Elbow, Master Cylinder
	1 Terminal, Socket and Cable		1 Adapter, Master Cylinder
	,	ļ	to Brake Line
1-42-1	POWER BRAKE PACKAGE Part No. 2298 968	1-50-1	CHATCH DACKACE
	Consists of: 1 Brake	1-30-1	SWITCH PACKAGE, ELECTRIC WINDOW
	1 Brake 2 - 448 797 Clamp, Brake to Engine		LIFT SAFETY Part No. 2197 405
	Intake Manifold Hose	Ĺ	Consists of:
	1 - 1944 092 Connector, Vacuum Line	Ì	3 - 1264 933 Sleeve 1 Switch
	1 - 2298 946 Elbow, Master Cylinder	Ì	4 - 903 895 Terminal
	1 Hose, Brake to Engine Intake Manifold	į	1 Terminal
	2 - 120 214 Lockwasher, Brake	[2 Terminal
	Mounting	-	1 Wire, 48" Long
	2 - 120 376 Nut, Brake Mounting		1 - 1345 871 Connector, Wire
	1 Piston, Master Cylinder 1 - 2401 405 Reinforcement, Brake	1-74-1	RACK PACKAGE, ROOF
Ť	Bracket	ļ	LUGGAGE Part No. 2196 250
	1 - 2200 341 Screw, Master Cylinder	-	Consists of:
	Piston Stop	ļ	2 Gasket 2 - 2094 869 Nut
	3 Seal, Brake Mounting to Dash		6 - 2094 874 Pad
	1 Stop, Master Cylinder	[3 Pad, with Holes
	Piston	•	1 Rack
	POWER BRAKE PACKAGE Part No 2421 763		6 Screw
	Consists of:	1-76-1	MIRROR PACKAGE,
	1 Brake	-	OUTSIDE REAR VIEW . Part No. 2275 015
	2 - 448 797 Clamp, Brake to Engine	1	Consists of: 1 - 2161 931 Anti-Squeak
	Intake Manifold 1 - 1944 092 Connector, Vacuum Line	Ĺ	1 Mirror
	1 Hose, Brake to Intake	ļ	2 - 274 791 Screw
	Manifold	[
	2 - 120 214 Lockwasher, Brake	(MIRROR PACKAGE, OUTSIDE REAR VIEW . Part No.* 2421 990
	Mounting	[Consists of:
	2 - 120 376 Nut, Brake Mounting 1 Piston, Master Cylinder	-	1 - 2161 931 Anti-Squeak
	1 Reinforcement, Brake		1 Mirror
	Bracket		2 - 274 791 Screw
	1 - 2200 341 Screw, Master Cylinder		MIRROR PACKAGE,
	Piston Stop 3 Seal, Brake Mounting to		OUTSIDE REAR VIEW . Part No. 2275 345
	Dash	}	Consists of:
	1 - 2265 635 Stop, Master Cylinder		1 Gasket
	Piston	i	1 Mirror
			2 - 9417 530 Screw

CODE	PART NAME AND PART NUMBER	CODE	PART NAME AND PART NUMBER
	•		
1-76-1	Cont'd MIRROR PACKAGE, OUTSIDE REAR VIEW . Part No.* 2421 989 Consists of:	2-07-1	Cont'd END PACKAGE, FRONT SUSPENSION TIE ROD INNER, RIGHT Part No. 2279 990
	1 - 2161 931 Anti-Squeak 1 Bracket 1 Mirror and Control 1 - 2080 541 Nut 2 - 9411 860 Screw		Consists of: 1 Bolt, Tie Rod End Clamp 1 Clamp, Tie Rod End 1 End, Tie Rod 1 Pin, Tie Rod End Ball Nut
	MIRROR PACKAGE,		Cotter 1 Nut, Tie Rod End Clamp Bolt
	OUTSIDE REAR VIEW . Part No. 2299 574 Consists of: 1 Gasket		END PACKAGE, FRONT SUSPENSION TIE ROD
	1 Mirror 2 - 9417 530 Screw		INNER, LEFT Part No. 2279 991 Consists of: 1 Bolt, Tie Rod End Clamp
2-07-1	END PACKAGE, FRONT SUSPENSION TIE ROD INNER Part No. 2448 384 Consists of:		1 Clamp, Tie Rod End 1 End, Tie Rod 1 Pin, Tie Rod End Ball Nut Cotter
	1 Bolt, Tie Rod End Clamp 1 Clamp, Tie Rod End 1 End, Tie Rod		1 Nut, Tie Rod End Clamp Bolt
	1 Nut, Tie Rod End Clamp Bolt Lock 1 Pin, Tie Rod Nut Cotter		END PACKAGE, FRONT SUSPENSION TIE ROD OUTER Part No. 2279 992
	END PACKAGE, FRONT SUSPENSION TIE ROD		Consists of: 1 Bolt, Tie Rod End Clamp 1 Clamp, Tie Rod End
	OUTER Part No. 2448 383 Consists of: 1 Bolt, Tie Rod End Clamp	{	1 End, Tie Rod 1 Pin, Tie Rod End Nut Cotter
	1 Clamp, Tie Rod End 1 End, Tie Rod 1 Nut, Tie Rod End Clamp	}	1 Nut, Tie Rod End Clamp Bolt 1 - 1858 262 Shield, Tie Rod End Seal,
	Bolt Lock 1 Pin, Tie Rod Nut Cotter	:	Right 1 - 1858 263 Shield, Tie Rod End Seal, Left Left
	END PACKAGE, FRONT SUSPENSION TIE ROD INNER Part No. 2279 989	2-08-57	1 Spacer, Tie Rod End Ball BALL JOINT PACKAGE,
	Consists of: 1 Bolt, Tie Rod End Clamp 1 Clamp, Tie Rod End		FRONT SUSPENSION UPPER Part No. 2298 533 Consists of:
	1 End, Tie Rod 1 Pin, Tie Rod End Nut Cotter		1 Ball Joint 1 - 273 705 Nut, Ball Joint Stud 1 - 108 636 Pin, Ball Joint Stud Nut
	1 Nut, Tie Rod End Clamp Bolt 1 Spacer, Tie Rod End Ball		Cotter 1 - 1858 115 Plug, Ball Joint 1 - 2071 255 Seal, Ball Joint
	END PACKAGE, FRONT SUSPENSION TIE ROD OUTER Part No. 2448 398		BALL JOINT PACKAGE, FRONT SUSPENSION UPPER Part No. 2298 534
	Consists of: 1 Bolt, Tie Rod End Clamp 1 Clamp, Tie Rod End		Consists of: 1 Ball Joint 1 - 128 025 Nut, Ball Joint Stud
	1 End, Tie Rod 1 Nut, Tie Rod End Clamp Bolt		1 - 119 209 Pin, Ball Joint Stud Nut Cotter 1 - 1858 115 Plug, Ball Joint
	1 Pin, Tie Rod End Nut Cotter		1 - 1825 487 Seal, Ball Joint 1 - 1672 960 Washer, Ball Joint Stud Nut



[🖯] Indicates parts not listed in any previous parts book.

* Indicates change or addition.





CODE	PART NAME AND PART NUMBER	CODE	PART NAME AND PART NUMBER
2-08-57	Cont'd	2-10-55	Cont'd
	BALL JOINT PACKAGE, FRONT SUSPENSION		1 - 128 025 Nut, Steering Knuckle Ball Joint Stud
	UPPER Part No. 2298 536		1 - 119 209 Pin, Steering Knuckle Ball
	Consists of: 1 Ball Joint		Joint Nut Cotter 1 - 1858 209 Seal, Steering Knuckle
	 1 - 128 027 Nut, Ball Joint Stud 1 - 119 209 Pin, Ball Joint Stud Nut 		Lower Ball Joint 1 - 1858 115 Plug, Steering Knuckle
	Cotter 1 - 1858 115 Plug, Ball Joint		Lower Ball Joint
	1 - 1825 761 Seal, Ball Joint 1 - 1672 960 Washer, Ball Joint Stud Nut		ARM and BALL JOINT PACKAGE, FRONT
0.00.50	•		SUSPENSION STEERING
2-08-59	CAM and BUSHING PACKAGE, FRONT		KNUCKLE HOUSING, LOWER RIGHT Part No. 2275 464
	SUSPENSION UPPER		Consists of:
	CONTROL ARM Part No. 2084 920		1 Arm, Steering Knuckle
	Consists of:		Ball Joint Housing
	2 - 2071 204 Bushing, Arm		1 - 128 025 Nut, Steering Knuckle Ball
	2 Cam, Arm, Slotted 2 Cam, Arm		Joint Stud 1 - 119 209 Pin, Steering Knuckle Ball
	2 - 1825 449 Nut, Arm Bolt		Joint Nut Cotter
	2 - 120 384 Washer, Arm Cam Lock		1 - 1858 115 Plug, Steering Knuckle Lower Ball Joint
	CAM and BUSHING		1 - 1858 209 Seal, Steering Knuckle
	PACKAGE, FRONT		Lower Ball Joint
	WHEEL UPPER		ADDIT ADDITE
	CONTROL ARM SUSPENSION Part No. 2448 099		ARM and BALL JOINT PACKAGE, FRONT
	Consists of:		SUSPENSION STEERING
	2 Bracket, Cam		KNUCKLE HOUSING,
	2 - 1825 317 Bushing, Arm		LOWER LEFT Part No. 2275 465
	2 Cam, Bracket Slotted		Consists of:
	2 - 120 384 Lock Washer, Bracket Cam		1 Arm, Steering Knuckle Ball
	2 - 1825 449 Nut, Bracket Bolt 1 Sleeve, Arm Bushing		Joint Housing 1 - 128 025 Nut, Steering Knuckle Ball
r	Locking		Joint Stud
2-10-55	ARM and BALL JOINT		1 - 119 209 Pin, Steering Knuckle Ball Joint Nut Cotter
2-10-00	PACKAGE, FRONT		1 - 1858 115 Plug, Steering Knuckle
	SUSPENSION STEERING		Lower Ball Joint
	KNUCKLE HOUSING,		1 - 1858 209 Seal, Steering Knuckle
	LOWER RIGHT Part No. 2275 462		Lower Ball Joint
	Consists of: 1 Arm, Steering Knuckle Ball		BALL JOINT PACKAGE,
	Joint Housing		FRONT SUSPENSION
	1 - 128 025 Nut, Steering Knuckle Ball		LOWER Part No. 2298 535
	Joint Stud		Consists of:
	1 - 119 209 Pin, Steering Knuckle Ball		1 Ball Joint
	Joint Nut Cotter		1 - 128 027 Nut, Ball Joint Stud
	1 - 1858 115 Plug, Steering Knuckle Lower Ball Joint		1 - 119 209 Pin, Ball Joint Stud Nut Cotter
	1 - 1858 209 Seal, Steering Knuckle		1 - 1858 115 Plug, Ball Joint
	Lower Ball Joint		1 - 1825 488 Seal, Ball Joint
			1 - 1672 960 Washer, Ball Joint Stud Nut
	ARM and BALL JOINT		Cotter
	PACKAGE, FRONT		DALL TODE DACKACE
	SUSPENSION STEERING		BALL JOINT PACKAGE, FRONT SUSPENSION
	KNUCKLE HOUSING, LOWER LEFT Part No. 2275 463		LOWER Part No. 2298 537
	Consists of:		Consists of:
	1 Arm, Steering Knuckle Ball		1 Ball Joint
	Joint Housing		1 - 1671 405 Nut, Ball Joint Stud
	(Pkg. Cont'd)		(Pkg. Cont'd)
	ļ		



CODE	PART NAME AND PART NUMBER	CODE	PART NAME AND PART NUMBER
2-10-55	Cont'd	2-10-61	SHAFT PACKAGE.
	1 - 119 209 Pin, Ball Joint Stud Nut Cotter		FRONT SUSPENSION LOWER CONTROL ARM Part No. 2275 460
	1 - 1858 115 Plug, Ball Joint 1 - 1825 762 Seal, Ball Joint		Consists of: 1 - 128 027 Nut, Lower Control Arm
	1 - 1672 961 Washer, Ball Joint Stud Nut		Shaft 1 - 119 209 Pin, Lower Control Arm
	ARM and BALL JOINT	ļ	Shaft Nut Cotter
	PACKAGE, FRONT SUSPENSION STEERING	ļ	1 Shaft, Lower Control Arm
	KNUCKLE HOUSING,		1 - 2072 470 Washer, Lower Control Arm Shaft
	LOWER RIGHT, RHD Part No. 2275 466 Consists of:		SHAFT PACKAGE,
	1 Arm, Steering Knuckle Ball		FRONT SUSPENSION
	Joint Housing]	LOWER CONTROL ARM Part No. 2275 461
	1 - 128 025 Nut, Steering Knuckle Ball Joint Stud	}	Consists of:
	1 - 1858 115 Plug, Steering Knuckle		1 - 128 027 Nut, Lower Control Arm Shaft
	Lower Ball Joint 1 - 119 209 Pin, Steering Knuckle Ball		1 - 119 209 Pin, Lower Control Arm Shaft Nut Cotter
	Joint Nut Cotter		1 Shaft, Lower Control Arm
	1 - 1858 209 Seal, Steering Knuckle Lower Ball Joint		1 - 2071 470 Washer, Lower Control Arm Shaft
	ARM and BALL JOINT		SHAFT and BUSHING
	PACKAGE, FRONT		PACKAGE, FRONT
	SUSPENSION STEERING KNUCKLE HOUSING,		SUSPENSION LOWER
	LOWER LEFT, RHD Part No. 2275 467	Í	CONTROL ARM Part No. 1881 650 Consists of:
	Consists of:		1 - 1636 017 Bushing, Shaft
	1 Arm, Steering Knuckle Ball Joint Housing		1 Nut, Bushing
	1 - 128 025 Nut, Steering Knuckle Ball		1 Nut, Shaft 1 Pin, Arm
	Joint Stud		1 - 119 209 Pin, Bushing
	1 - 1858 115 Plug, Steering Knuckle Lower Ball Joint		1 Shaft, Lower Control Arm
	1 - 119 209 Pin, Steering Knuckle Ball Joint Nut Cotter		1 Washer, Bushing 1 Washer, Shaft Nut
	1 - 1858 209 Seal, Steering Knuckle Lower Ball Joint		SHAFT and BUSHING
			PACKAGE, FRONT SUSPENSION LOWER
2-10-57	BUSHING and RETAINER		CONTROL ARM Part No. *1881 647
	PACKAGE, FRONT SUSPENSION LOWER		Consists of:
	CONTROL ARM STRUT. Part No. 2084 045	ļ	1 - 1636 010 Bushing, Shaft 1 Nut, Bushing
	Consists of:		1 - 128 213 Nut, Shaft
	1 - 1734 321 Bushing, Control Arm Strut 1 - 1825 432 Nut, Control Arm Strut	}	1 Pin, Arm
	Bushing		1 - 119 209 Pin, Bushing Nut Cotter 1 Shaft, Lower Control Arm
	2 - 1734 341 Retainer, Control Arm Strut Bushing		1 Washer, Bushing
			1 Washer, Shaft Nut
	BUSHING and RETAINER PACKAGE, FRONT	2-14-1	BOLT and SWIVEL
	SUSPENSION LOWER		PACKAGE, FRONT
	CONTROL ARM STRUT. Part No. 2084 918		SUSPENSION TORSION BAR or SPRING, FRONT
	Consists of: 1 Bushing, Front Suspension		END ADJUSTING Part No. 2275 468
	Strut		Consists of:
	1 - 124 634 Nut, Front Suspension Strut		1 Bolt
	Bushing Retainer 2 - 2071 211 Retainer, Front Suspension		1 Swivel
	2 - 2071 211 Retainer, Front Suspension Strut Bushing		
		1	



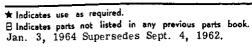
* Indicates use as required.

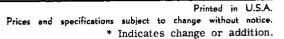
∃ indicates parts not listed in any previous parts book.

* Indicates change or addition.

Printed in U.S.A. Prices and specifications subject to change without notice. Jan. 3, 1964 Supersedes Sept. 4, 1962.

CODE	PART NAME AND PART NUMBER	CODE	PART NAME AND PART NUMBER
2-14-1	Cont'd BOLT and SWIVE L PACKAGE, FRONT SUSPENSION TORSION BAR of SPRING, FRONT END ADJUSTING Part No. 2275 469 Consists of: 1 Bolt		Cont'd 1 - 1857 580 Plug, End Anchor 1 - 1613 388 Seal, End Anchor 1 - 1857 549 Seat, End Anchor Adjusting 1 Swivel, End Anchor Adjusting ANCHOR PACKAGE,
	1 Swivel BOLT and SWIVEL PACKAGE, FRONT SUSPENSION TORSION BAR or SPRING, FRONT END ADJUSTING Part No. 2275 470 Consists of: 1 Bolt 1 Swivel BOLT and SWIVEL PACKAGE, FRONT		FRONT SUSPENSION TORSION BAR or SPRING, REAR END, RIGHT Part No. 2196 752 Consists of: 1 Anchor, End 1 Bolt, End Anchor Adjusting 1 - 1639 171 Lock, End Anchor 1 - 1825 582 Plug, End Anchor 1 - 1613 388 Seal, End Anchor 1 - 1857 549 Seat, End Anchor Adjusting 1 Swivel, End Anchor
	SUSPENSION TORSION BAR or SPRING, REAR END ANCHOR ADJUSTING Part No. 2196 773 Consists of: 1 Bolt, Torsion Bar Anchor 1 Swivel, Torsion Bar Anchor		Adjusting ANCHOR PACK AGE, FRONT SUSPENSION TORSION BAR or SPRING, REAR END, LEFT Part No. 2196 753 Consists of: 1 Anchor, End
	PACKAGE, FRONT SUSPENSION TORSION BAR OF SPRING REAR END ANCHOR ADJUSTING Part No. 2196 774 Consists of: 1 Bolt, Torsion Bar Anchor 1 Swivel, Torsion Bar Anchor		1 Bolt, End Anchor Adjusting 1 - 1639 171 Lock, End Anchor 1 - 1825 582 Plug, End Anchor 1 - 1613 388 Seal, End Anchor 1 - 1857 549 Seat, End Anchor Adjusting 1 Swivel, End Anchor Adjusting ANCHOR PACKAGE,
2-14-8	ANCHOR PACKAGE, FRONT SUSPENSION TORSION BAR or SPRING, REAR END, RIGHT Part No. 2196 750 Consists of: 1 Anchor, End 1 Bolt, End Anchor Adjusting 1 - 1639 171 Lock, End Anchor 1 - 1857 580 Plug, End Anchor 1 - 1613 388 Seal, End Anchor 1 - 1857 549 Seat, End Anchor Adjusting		FRONT SUSPENSION TORSION BAR or SPRING, REAR END RIGHT Part No. 2196 754 Consists of: 1 Bolt, End Anchor Adjusting 1 - 1639 171 Lock, End Anchor 1 - 1825 582 Plug, End Anchor 1 - 1613 388 Seal, End Anchor 1 - 1615 549 Seat, End Anchor 1 - 1857 549 Seat, End Anchor Adjusting ANCHOR PACKAGE,
	ANCHOR PACKAGE, FRONT SUSPENSION TORSION BAR or SPRING, REAR END, LEFT Part No. 2196 751 Consists of: 1 Anchor, End 1 Bolt, End Anchor Adjusting 1 - 1639 171 Lock, End Anchor (Pkg. Cont'd)		FRONT SUSPENSION TORSION BAR or SPRING, REAR END, Left Part No. 2196 755 Consists of: 1 Anchor, End 1 Bolt, End Anchor Adjusting 1 - 1639 171 Lock, End Anchor 1 - 1825 582 Plug, End Anchor 1 - 1613 388 Seal, End Anchor 1 - 1613 549 Seat, End Anchor Adjusting







CODE	PART NAME AND PART NUMBER	CODE	PART NAME AND PART NUMBER
2-14-8	Cont'd ANCHOR PACKAGE, FRONT SUSPENSION TORSION BAR or SPRING, REAR END, RIGHT Part No. 2448 314 Consists of: 1 Anchor, End 1 Bolt, End Anchor Adjusting 1 - 1639 171 Lock, End Anchor 1 - 1857 580 Plug, End Anchor 1 - 1613 388 Seal, End Anchor 1 - 1857 549 Seat, End Anchor Adjusting 1 Swivel, End Anchor Adjusting	5-03-1	Cont'd LINING PACKAGE, WHEEL BRAKE SHOE Part No.* 2495 009 Consists of: 8 Lining LINING PACKAGE, WHEEL BRAKE SHOE Part No.* 2495 009 Consists of: 8 Lining LINING PACKAGE, WHEEL BRAKE SHOE Part No. 2448 320 Consists of: 8 Lining
	ANCHOR PACKAGE, FRONT SUSPENSION TORSION BAR or SPRING, REAR END, LEFT Part No. 2448 313 Consists of: 1 Anchor, End 1 Bolt, End Anchor Adjusting 1 - 1639 171 Lock, End Anchor 1 - 1857 580 Plug, End Anchor 1 - 1613 388 Seal, End Anchor 1 - 1857 549 Seat, End Anchor Adjusting 1 Swivel, End Anchor Adjusting	5-39-1	SERVICE PACKAGE, MASTER CYLINDER Part No. 2196 905 Consists of: 1 Cup, Piston 1 Washer, Piston Cup 1 - 1318 446 Valve 1 Seal, Valve 1 - 1828 388 Boot SERVICE PACKAGE, MASTER CYLINDER Part No. 2275 516 Consists of: 1 Cup, Piston
3-09-3	REPAIR KIT, REAR AXLE DIFFERENTIAL, SURE- GRIP Part No. 2070 845 Consists of: 2 Disc 2 Disc 2 Plate		1 Cup, Secondary 1 Washer, Piston Cup 1 Piston and Push Rod 1 - 1318 446 Valve 1 Seal, Valve 1 - 1828 388 Boot SERVICE PACKAGE,
5-03-1	2 Plate 2 Plate LINING PACKAGE, WHEEL BRAKE SHOE Part No. 2298 842 Consists of: 8 Lining		MASTER CYLINDER Part No. 2298 939 Consists of: 1 Cup, Piston 1 Cup, Secondary 1 Washer, Piston Cup 1 Piston 1 - 1318 446 Valve 1 Seal, Valve
	LINING PACKAGE, WHEEL BRAKE SHOE Part No. 2298 848 Consists of: 8 Lining LINING PACKAGE, WHEEL BRAKE SHOE Part No. 2298 942 Consists of: 8 Lining		SERVICE PACKAGE, MASTER CYLINDER Part No. 2421 315 Consists of: 1 Cup, Piston 1 Cup, Secondary 1 Washer, Piston Cup 1 Piston and Push Rod 1 - 1318 446 Valve
	LINING PACKAGE, WHEEL BRAKE SHOE Part No. 2298 943 Consists of: 8 Lining LINING PACKAGE, WHEEL BRAKE SHOE Part No. 2421 314 Consists of: 8 Lining	5-63-1	1 Seal, Valve SERVICE PACKAGE, FRONT WHEEL CYLINDER Part No. 2084 788 Consists of: 2 - 1669 337 Cup 2 - 2072 625 Boot



B indicates parts not listed in any previous parts book.

* Indicates change or addition.



CODE	PART NAME AND PART NUMBER	CODE	PART NAME AND PART NUMBER
	,		
5-63-1	Cont'd SERVICE PACKAGE, REAR WHEEL CYLINDER Part No. 2084 789 Consists of: 2 - 2072 636 Cup 2 - 2072 679 Boot SERVICE PACKAGE, FRONT WHEEL	5-63-3	Cont'd PISTON PACKAGE, REAR WHEEL CYLINDER Part No. 2421 344 Consists of: 2 - 2072 636 Cup 1 - 2072 637 Spring 2 - 2260 846 Boot 2 - 2401 938 Piston
	CYLINDER Part No. 2275 535 Consists of: 2 - 2260 838 Cup 2 - 2260 840 Boot	5-100-1	SERVICE PACKAGE, POWER BRAKE Part No. 2448 345 Consists of: 1 Diaphragm
	SERVICE PACKAGE, REAR WHEEL CYLINDER Part No. 2275 536 Consists of: 2 - 2260 844 Cup 2 - 2260 846 Boot		1 Ring, Plunger Cushion 1 Seal, Plunger 1 Seal, Adaptor 1 Valve Assembly 1 Seal, Valve 1 Ring, Plunger Assembly 1 Bellows, Valve Body
	SERVICE PACKAGE, REAR WHEEL CYLINDER Part No. 2421 347 Consists of: 2 - 2072 636 Cup 2 - 2260 846 Boot		1 - 2401 163 Seal, Valve Body 1 - 2401 163 Seal, Adaptor Assembly 1 - 2401 166 Retainer, Push Rod 1 - 2401 172 Seal, Plunger Sleeve 1 - 2401 855 Filter, Air 1 - 2401 858 Ring, Lever Retaining 1 - 2401 866 Ring, Reaction
5-63-3	PISTON PACKAGE, FRONT WHEEL CYLINDER Part No. 2084 790 Consists of: 2 - 1669 337 Cup 1 - 1923 765 Spring 2 - 2072 625 Boot 2 - 2072 655 Piston PISTON PACKAGE, REAR WHEEL CYLINDER		SERVICE PACKAGE, POWER BRAKE Part No. 2448 345 Consists of: 1 - 2401 126 Seal, Valve Body 1 - 2401 132 Seal, "O" Ring 1 - 2401 134 Guard, Valve Rod 1 - 2401 155 Filter, Air Cleaner 1 - 2401 882 Filter, Air Cleaner 1 - 2401 886 Valve, Check 1 - 2401 887 Disc, Reaction 1 Valve Rod and Plunger
	CYLINDER Part No. 2084 791 Consists of: 2 - 2072 636 Cup 1 - 2072 637 Spring 2 - 2072 656 Piston 2 - 2072 679 Boot		1 Plate and Seal SERVICE PACKAGE, POWER BRAKE Part No. 2448 346 Consists of: 1 - 2401 126 Seal, Valve Body
	PISTON PACKAGE, FRONT WHEEL CYLINDER Part No. 2275 539 Consists of: 2 - 2260 837 Piston 2 - 2260 838 Cup 1 - 2260 839 Spring 2 - 2260 840 Boot		1 - 2401 132 Seal, "O" Ring 1 - 2401 134 Guard, Valve Rod 1 - 2401 155 Filter, Air Cleaner 1 - 2401 882 Filter, Air Cleaner 1 - 2401 886 Valve, Check 1 - 2401 887 Disc, Reaction 1 Valve Rod and Plunger 1 Plate and Seal
	PISTON PACKAGE, REAR WHEEL CYLINDER Part No. 2275 540 Consists of: 1 - 1923 765 Spring 2 - 2260 843 Piston 2 - 2260 844 Cup 2 - 2260 846 Boot		SERVICE PACKAGE, POWER BRAKE (MINOR OVERHAUL) Part No. 2448 347 Consists of: 1 - 1191 159 Washer 1 - 1193 701 Vee Block 1 - 1267 510 Cup, Slave Cylinder 2 - 1502 556 Vee Block (Pkg. Cont'd)



CODE PART NAME AND PART NUMBER CODE PART NAME AND PART NUMBER 6-17-3 Cont'd 5-100-1 Cont'd 1 - 1502 557 Gasket CLUTCH LEVER FAUKAGE Part No. 2240 634 Consists of: 1 - 1502 559 Seal PACKAGE 1 - 1502 565 "O" Ring 1 - 1502 566 "O" Ring 3 - --- Eye Bolt, w/Nut 3 - ---- Lever 1 - 1506 248 Nut 1 - ---- Piston, Valve 3 - ---- Pin 1 - 2401 873 "O" Ring 3 - ---- Spring 3 - ---- Strut 1 - --- Diaphragm CLUTCH LEVER SERVICE PACKAGE, POWER BRAKE PACKAGE Part No. 2279 894 Consists of: (MAJOR OVERHAUL). . Part No. 2448 348 3 - --- Eye Bolt, W/Nut Consists of: 3 - ---- Lever 1 - 1191 159 Washer 3 - ---- Pin 1 - 1193 701 Vee Block 1 - 1267 503 Diaphragm and Plate 1 - 1267 509 Piston 3 - --- Spring 3 - ---- Strut 1 - 1267 510 Cup, Slave Cylinder 2 - 1502 556 Vee Block 1 - 1502 557 Gasket CLUTCH LEVER PACKAGE Part No. 2298 909 Consists of: 1 - 1502 559 Seal 3 - ---- Clip 1 - 1502 565 "O" Ring 1 - 1502 566 "O" Ring 3 - ---- Lever 3 - ---- Nut 1 - 1506 248 Nut 1 - --- Piston, Valve 3 - ---- Pin 3 - ---- Screw 1 - 2401 873 "O" Ring 3 - ---- Washer 1 - ---- Ring, Snap 1 - --- Diaphragm, Control Valve PUMP PACKAGE, 1 - 2401 876 Spring 7-42-1 WATER Part No. 2196 910 1 - 2401 877 Spring Consists of: 1 - ---- Pump 5-100-166 RETAINER PACKAGE. 1 - 1947 523 Gasket PLUNGER and PUSH ROD Part No. 2421 084 PUMP PACKAGE. WATER Part No.* 2448 315 Consists of: 1 - ---- Plunger Assembly Consists of: 1 - 2401 166 Retainer, Push Rod 1 - ---- Pump 1 - 2129 013 Gasket 5-105-1 CHECK VALVE and WASHER PACKAGE . . Part No. 2421 083 PUMP PACKAGE, Consists of: WATER Part No. 2448 326 1 - --- Valve, Hose Connector Consists of: Check 1 - --- --- Pump 1 - 1737 705 Gasket 1 - 2401 857 Washer, Hose Connector 6-03-1 CLUTCH PACKAGE . . . Part No. 2448 372 PUMP PACKAGE, Consists of: WATER Part No. 2448 328 1 - --- Cover, w/Pressure Plate Consists of: 1 - --- Disc. Driving 1 - ---- Pump 1 - 1737 705 Gasket CLUTCH PACKAGE . . . Part No. 2279 893 Consists of: 7-42-4 SERVICE PACKAGE, 1 - --- Cover, w/Pressure Plate WATER PUMP Part No. 2298 907 1 - 2298 904 Disc, Driving Consists of: 1 - --- Shaft and Slinger 6-17-3 CLUTCH LEVER 1 - 1947 521 Gasket PACKAGE Part No. 2084 250 Consists of: 1 - 1947 523 Gasket 1 - 1947 671 Gasket 3 - ---- Eye Bolt, w/Nut 1 - 2120 955 Seal 3 - ---- Lever 1 - ---- Impeller 3 - ---- Pin 3 - --- --- Spring 3 - --- Strut



Elindicates parts not listed in any previous parts book.

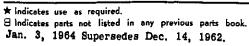
* Indicates change or addition.

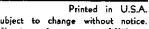
Printed in U.S.A. Prices and specifications subject to change without notice.

Page PK-11



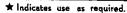
CODE	PART NAME AND PART NUMBER	CODE	PART NAME AND PART NUMBER
	·		
7-42-4	Cont'd SERVICE PACKAGE, WATER PUMP Part No. 2448 327	8-27-18	Cont'd 1 Gear 1 Shaft
	Consists of: 1 Shaft and Bearing		1 Washer, Thrust
	1 - 1737 705 Gasket 1 2120 955 Seal 1 Impeller	8-27-61	CAP, ROTOR and CABLE PACKAGE, DISTRIBUTOR Part No.*2448 2' Consists of:
	SERVICE PACKAGE, WATER PUMP Part No. 2448 329 Consists of: 1 Shaft and Bearing		1 - 2095 773 Cable 1 - 2098 765 Cap 1 - 2098 770 Rotor
	1 - 1737 705 Gasket 1 - 2120 955 Seal 1 Impeller	8-27-77	SPRING and HINGE PACKAGE, DISTRIBU- TOR CAP Part No. 1879 60
	SERVICE PACKAGE, WATER PUMP Part No. 2421 376		Consists of: 1 Spring, w/Hinge Locating Clamp
	Consists of: 1 Shaft and Bearing	ļ	1 Spring, w/Hinge, Clamp
	1 - 2120 955 Seal 1 - 2129 013 Gasket 1 - 2402 795 Impeller		SPRING and HINGE PACKAGE, CAP CLAMP Part No. 2084 30 Consists of:
3-05-6	HOUSING and SEAL PACKAGE, READING	;	1 Bracket, Cap Spring 4 Rivet, Tubular 2 Spring, Cap Clamp
	LAMP Part No.* 2448 807 Consists of: 1 Housing		1 Spring, w/Locating Bracket, Cap
	1 Retainer, Housing 1 Seal, Housing	8-27-85	CONTACT and SPRING PACKAGE, CAP and PLUNGER Part No. 2084 65
3-05-16	KNOB and SEAL PACKAGE, READING LAMP SWITCH Part No.* 2448 808 Consists of:		Consists of: 1 Contact 1 Spring
,	1 Knob, Switch 1 Seal, Switch Knob	8-27-133	WASHER PACKAGE, DRIVE SHAFT Part No. 2275 22
-05-23	LENS and RETAINING RING PACKAGE, READING LAMP Part No.*2448 809		Consists of: 2 Bearing, Shaft 1 Collar
	Consists of: 1 Lens 1 Ring, Lens Retaining		1 Pin 2 Washer, Thrust
-15-3	BLOCK AND CLIP		BEARING PACKAGE, DRIVE SHAFT Part No. 1879 59 Consists of:
	PACKAGE, FUSE Part No. 2421 834 Consists of: 1 Block, Fuse		2 Bearing 1 Collar
	2 Clip, Wire Retaining		1 Pin, Collar 3 Washer
-27-11	GEAR and PIN PACKAGE, TACHOMETER DRIVE . Part No. 2084 869 Consists of: 1 Gear		BEARING and THRUST WASHER PACKAGE, DRIVE SHAFT Part No. 2275 22
	1 Pin		Consists of: 2 Bearing, Shaft
27-18	FOLLOWER GEAR PACKAGE, TACHOMETER Part No. 2084 870		2 Washer, Thrust
	Consists of: 1 Cover, Housing		
	(Pkg, Cont'd)		







CODE	PART NAME AND PART NUMBER	CODE	PART NAME AND PART NUMBER
	•		
8-27-133	Cont'd BEARING and THRUST WASHER PACKAGE, DRIVE SHAFT Part No. 2084 867 Consists of: 2 Bearing 1 Collar 1 Pin, Collar 2 Washer, Thrust	8-27-279	Cont'd SPRING SET, GOVERNOR WEIGHT Part No. 2448 25 Consists of: 2 Spring SPRING SET, GOVERNOR WEIGHT Part No. 2421 47 Consists of:
3-27-137	COLLAR and PIN PACKAGE, DRIVE SHAFT Part No. 2084 448 Consists of: 1 Collar 1 Pin		2 Spring SPRING SET, GOVERNOR WEIGHT Part No. 2448 25 Consists of: 2 Spring
3-27-208	BREAKER and GROUND LEAD PACKAGE, DISTRIBUTOR Part No. 2299 320 Consists of: 1 Lead, Breaker Arm		SPRING SET, GOVERNOR WEIGHT Part No. 2448 25 Consists of: 2 Spring SPRING SET, GOVERNOR
8-27-218	1 Lead, Ground STUD and MOUNTING PACKAGE, DISTRIBU- TOR TERMINAL Part No. 1881 751 Consists of: 1 Nut 4 Stud	WEIGHT Part I Consists of: 2 Spring SPRING SET, GOVERNOR WEIGHT Part I Consists of:	Consists of: 2 Spring SPRING SET, GOVERNOR WEIGHT Part No. 2448 26
3 -27-278	1 Washer, Lock 1 Washer, Plain		SPRING SET, GOVERNOR WEIGHT Part No. 1881 95 Consists of: 2 - Spring
	2 Weight WEIGHT PACKAGE, GOVERNOR Part No. 1881 945		SPRING SET, GOVERNOR WEIGHT Part No. 2448 63 Consists of: 2 - Spring
	Consists of: 2 Weight WEIGHT PACKAGE, GOVERNOR Part No. 1881 955 Consists of: 2 Weight	8-27-297	FELT DISC and SNAP RING PACKAGE, CAM SLEEVE Part No. 1879 60 Consists of: 1 Disc, Felt 1 Snap Ring
G	GOVERNOR WEIGHT Part No. 2298 765 Consists of: 2 Spring	8-27-308	VACUUM CHAMBER PACKAGE, DISTRIBU- TOR Part No. 2084 86 Consists of: 1 Chamber, Vacuum
	SPRING SET, GOVERNOR WEIGHT Part No. 2084 866 Consists of: 2 Spring SPRING SET, GOVERNOR		2 Washer VACUUM CHAMBER PACKAGE, DISTRIBU- TOR Part No. 2084 85 Consists of:

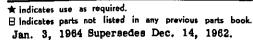


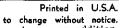
B Indicates parts not listed in any previous parts book.

* Indicates change or addition.



CODE	PART NAME AND PART NUMBER	CODE	PART NAME AND PART NUMBER
			····
8-27-315	PLUG and GASKET PACKAGE, VACUUM CHAMBER Part No. 2299 319 Consists of: 1 Gasket 1 Plug	8-32-2	HORN PACKAGE, UNIVERSAL, ELECTRIC AUTO LITE Part No. 2421 486 Consists of: 1 - 2258 517 Bracket, Horn Mounting 1 Horn
8-27-316	SPRING and WASHER PACKAGE, VACUUM CHAMBER Part No. 1881 766 Consists of: 1 Spring		1 - 120 622 Nut, Horn Terminal Screw 1 - 9417 273 Screw, Horn Terminal 1 - 6023 253 Screw and Washer, Bracket to Car Mounting 1 - 2290 623 Screw and Washer, Bracket to Horn Mounting 1 - 121 752 Washer, Lock, Horn
	2 Washer (.032) 3 Washer (.010)		Terminal Screw SPARTON
	2 Washer (.065) SPRING and WASHER PACKAGE, VACUUM CHAMBER Part No. 1881 750		1 - 2426 271 Bracket, Horn Mounting 1 Horn 1 - 120 622 Nut, Horn Terminal Screw 1 - 6023 253 Screw and Washer, Bracket to Car Mounting
	Consists of: 1 Spring 2 Washer (.32)		3 Screw, Bracket to Horn Mounting 1 - 9417 273 Screw, Horn Terminal
	3 Washer (.010) 2 Washer (.065)		3 Washer, Lock, Bracket to Horn Mounting Screw 1 - 121 752 Washer, Lock, Horn Terminal Screw
8-27-352	GEAR and PIN PACKAGE, DRIVE Part No. 2084 653 Consists of: 1 Gear 1 - 9414 181 Pin 1 Washer	- - - - - -	HORN PACKAGE, UNIVERSAL, ELECTRIC AUTO LITE Part No. 2421 487 Consists of: 1 - 2258 517 Bracket, Horn Mounting
8-29-17	BRUSH, WASHER and TERMINAL PACKAGE . Part No. 2084 673 Consists of: 2 Brush		1 Horn 1 - 120 622 Nut, Horn Terminal Screw 1 - 9417 273 Screw, Horn Terminal 1 - 6023 253 Screw and Washer, Bracket to Car Mounting
	1 Terminal Field 1 Washer, Brush Mounting Insulator		 1 - 2290 623 Screw and Washer, Bracket to Horn Mounting 1 - 121 752 Washer, Lock, Horn
8-29-99	RETAINER, WASHER and SLIP RING PACKAGE, ROTOR GREASE Part No. 2421 804 Consists of: 1 Retainer, Rotor Grease		SPARTON 1 - 2426 271 Bracket, Horn Mounting 1 Horn 1 - 120 622 Nut, Horn Terminal Screw 1 - 6023 253 Screw and Washer, Bracket
	1 - 2098 278 Ring, Rotor Slip 1 Washer, Rotor Grease Retainer		to Car Mounting 3 Screw, Bracket to Horn Mounting 1 - 9417 273 Screw, Horn Terminal
8-29-129	CAPACITOR and INSULATOR PACKAGE Part No. 2421 137 Consists of: 1 Capacitor and Bolt 1 Insulator, Heat Sink		3 - 138 479 Washer, Lock, Bracket to Horn Mounting Screw 1 - 121 752 Washer, Lock, Horn Terminal Screw
	1 Insulator, Capacitor Bolt 2 Nut, Hex 2 - 120 380 Washer, Lock 1 Washer, Plain	8-33-39	BUSHING PACKAGE, HORN RING SPACER . Part No. 2240 608 Consists of:
8-29-145	SPACER PACKAGE, HEAT SINK Part No. 2421 138		4 Bushing 4 - 1325 906 Screw





CODE	PART NAME AND PART NUMBER	CODE	PART NAME AND PART NUMBER
8-34-1	HEADLAMP and DOOR PACKAGE Part No. 2421 140 Consists of: 1 - 2445 946 Door 1 Headlamp 3 - 6023 228 Screw, Door Mounting		CYLINDER PACKAGE, IGNITION, DOOR and MANUAL TAIL GATE LOCK Part No. 2419 183 Consists of: 1 Cylinder, Ignition Lock
	HEADLAMP and DOOR PACKAGE Part No. 2421 141 Consists of: 1 - 2276 146 Door 1 Headlamp 3 - 6023 228 Screw, Door Mounting		1 Cylinder, Door Lock, Right 1 Cylinder, Door Lock, Left 1 Cylinder, Manual Tail Gate Lock 1 Key CYLINDER PACKAGE,
8-35-111	CYLINDER PACKAGE, Ignition and Door Lock Part No.*2161 192 Consists of: 1 Cylinder, Door Lock, Right 1 Cylinder, Door Lock, Left 1 Cylinder, Ignition Lock		IGNITION and DOOR LOCK Part No.*2427 116 Consists of: 1 Cylinder, Door Lock, Right 1 Cylinder, Door Lock, Left 1 Cylinder, Ignition Lock 1 Cylinder, Electric Tailgate Window Lift Lock 1 Key
	1 Key CYLINDER PACKAGE, IGNITION and DOOR LOCK Part No.*2161 503 Consists of: 1 Cylinder, Door Lock, Right 1 Cylinder, Door Lock, Left 1 Cylinder, Ignition Lock 1 Key	8-36-1	CABLE PACKAGE, IGNITION, RESISTOR TYPE Part No. 2084 456 Consists of: 1 Cable 1 - 2095 766 Nipple 1 - 1717 314 Terminal
	CYLINDER PACKAGE, IGNITION and DOOR LOCK Part No. 2162 503 Consists of: 1 Cylinder, Ignition Lock 1 Cylinder, Door Lock, Right 1 Cylinder, Door Lock, Left 1 Key		CABLE PACKAGE, IGNITION, RESISTOR TYPE Part No. 2084 458 Consists of: 1 Cable 1 - 2095 766 Nipple 1 - 1717 314 Terminal
	CYLINDER PACKAGE, IGNITION and DOOR LOCK Part No.*2162 531 Consists of: 1 Cylinder, Door Lock, Right 1 Cylinder, Door Lock, Left 1 Cylinder, Ignition Lock		CABLE PACKAGE, IGNITION, RESISTOR TYPE Part No. 2196 335 Consists of: 1 Cable 1 - 2095 766 Nipple 1 - 1717 314 Terminal
	1 Cylinder, Manual Tail Gate Lock 1 Key CYLINDER PACKAGE,		CABLE PACKAGE, IGNITION, METAL CORE CONDUCTOR . Part No.*2421 495 Consists of: 1 Cable
	IGNITION and DOOR LOCK Part No.* 2291 411 Consists of: 1 Cylinder, Door Lock, Right 1 Cylinder, Door Lock, Left 1 Cylinder, Ignition Lock 1 Cylinder, Electric Tail Gate Window Lift Lock 1 Key		1 - 2095 766 Nipple 1 - 1717 314 Terminal CABLE PACKAGE, IGNITION, METAL CORE CONDUCTOR Part No.*2421 496 Consists of: 1 Cable 1 - 2095 766 Nipple 1 - 1717 314 Terminal



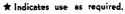
^{*} Indicates use as required.

Bindicates parts not listed in any previous parts book.

^{*} Indicates change or addition.

CODE	PART NAME AND PART NUMBER	CODE	PART NAME AND PART NUMBER
36-1	Cont'd CABLE PACKAGE, IGNITION, METAL CORE CONDUCTOR . Part No.* 2421 835 Consists of: 1 Cable 1 - 2095 766 Nipple 1 - 676 872 Terminal SET, IGNITION CABLE, RESISTOR TYPE Part No. 2421 836 Consists of: 8 Cable	8-37-373 8-50-103	1 Grommet 1 - 2291 635 Housing, Instrument and Speedometer 2 Screw 2 Spacer
	1 Cable, Coil Secondary SET, IGNITION CABLE, RESISTOR TYPE Part No. 2421 800 Consists of: 6 Cable 1 - 2095 773 Cable, Coil	8-50~304	LAMP PACKAGE, PARKING and TURN SIGNAL Part No. 2448 602 Consists of: 1 - 2188 277 Bezel 1 - 2188 280 Gasket
	SET, IGNITION CABLE, RESISTOR TYPE Part No. *2495 515 Consists of: 8 Cable 1 - 2095 772 Cable, Coil		1 Housing 1 Lens 2 Screw, Housing to Panel 1 - 9414 111 Screw, Lens to Housing 1 - 9415 912 Screw, Lens to Housing
	2 - 1841 499 Separator SET, IGNITION CABLE, RESISTOR TYPE Part No. 2448 680 Consists of: 8 Cable	8-50-334	LENS and GASKET PACKAGE, PARKING and TURN SIGNAL LAMP Part No. 2421 13. Consists of: 1 - 2243 182 Gasket, Lens 1 Lens
,	1 - 2095 772 Cable, Coil SET, IGNITION CABLE, RESISTOR TYPE Part No. 2448 681 Consists of: 8 Cable 1 - 2095 772 Cable, Coil		LENS and GASKET PACKAGE, PARKING and TURN SIGNAL LAMP Part No. 2421 45 Consists of: 1 - 2255 366 Gasket, Lens 1 Lens
	CABLE SET, IGNITION, STAINLESS STEEL Part No. *2421 497 Consists of: 8 Cable 1 - 2098 572 Cable, Coil Secondary CABLE SET, IGNITION, RESISTOR TYPE Part No. *2495 512		LENS and GASKET PACKAGE, PARKING and TURN SIGNAL LAMP, RIGHT Part No. 2448 27 Consists of: 1 - 2243 158 Gasket, Lens 1 Lens 1 Spacer
	Consists of: 8 Cable 1 - 2095 772 Cable, Coil Secondary (9") CABLE SET, IGNITION, RESISTOR TYPE Part No. *2495 514 Consists of: 8 Cable 1 - 2095 772 Cable, Coil Secondary (9")		LENS and GASKET PACKAGE, PARKING and TURN SIGNAL LAMP, LEFT Part No. 2448 27 Consists of: 1 - 2243 158 Gasket, Lens 1 Lens 1 Spacer
-37-373	HOUSING PACKAGE, SPEEDOMETER, INSTRUMENT and CONTROL Part No. 2421 197 Consists of: 1 Gasket (Pkg. Cont'd)		LENS and GASKET PACKAGE, PARKING and TURN SIGNAL LAMP, RIGHT Part No. 2448 60 Consists of: 1 - 2188 864 Gasket, Lens 1 Lens

CODE	PART NAME AND PART NUMBER	CODE	PART NAME AND PART NUMBER
	,		
8-50-334	Cont'd LENS and GASKET PACKAGE, PARKING and TURN SIGNAL LAMP, LEFT Part No. 2448 601 Consists of: 1 - 2188 864 Gasket, Lens 1 Lens	8-52-98	THRUST WASHER and RETAINING RING PACKAGE, PINION SHAFT Part No. 2275 558 Consists of: 1 - 6022 006 Ring, Pinion Shaft Retaining 2 Washer, Pinion Shaft Thrust
	LENS and GASKET PACKAGE, PARKING and TURN SIGNAL LAMP Part No. 2448 610 Consists of: 1 - 2255 366 Gasket, Lens 1 Lens	8-52-121	THRUST WASHER PACKAGE, ARMATURE Part No. 2275 555 Consists of: 6 Washer
	LENS and GASKET PACKAGE, PARKING and TURN SIGNAL LAMP Part No. 2448 299	<u> </u>	BRUSH PACKAGE Part No. 2240 749 Consists of: 2 Brush
3-50-354	Consists of: 1 - 2188 280 Gasket, Lens 1 Lens SPRING, INSULATOR and	8-52-137	PLATE and BRUSH PACKAGE, BRUSH HOLDER Part No. 2275 550 Consists of:
)=00-004	CONTACT PACKAGE, PARKING and TURN SIGNAL LAMP SOCKET Part No. 2198 860		1 Brush, w/Terminal, Negative 1 Plate, Brush Holder
	Consists of: 1 Contact 1 Insulator 1 Spring	8-52-140	SPRING PACKAGE, BRUSH Part No. 2084 666 Consists of: 4 Spring, Brush
3-52-49	FORK and PIN PACKAGE, SHIFTING Part No. 2084 093 Consists of: 1 Fork, Shifting 1 - 456 098 Pin, Roll	8-52-180	THRUST WASHER PACKAGE, COMMUTATOR END Part No. 2240 529 Consists of: 10 Washer
3-52-82	STOP, SNAP RING and STOP WASHER PACKAGE, PINION Part No. 2448 804 Consists of:	8-52-214	FIELD SERIES and
	1 Ring, Pinion Stop Snap 1 Stop, Pinion		SHUNT COIL PACKAGE Part No. 2084 088 Consists of: 1 Coil, Field Series 1 Coil, Field Shunt
3-52-87	ACTUATOR and RETAINING RING PACKAGE, CLUTCH SHIFTING Part No. 2275 556 Consists of: 2 Actuator, Clutch Shifting 1 - 2095 130 Ring, Clutch Actuator Retaining		FIELD SERIES and SHUNT COIL PACKAGE Part No. 2275 248 Consists of: 1 Coil, Field Series 1 Coil, Field Shunt 4 Insulator, Field Pole 1 Rivet, Field Series Coil Ground
3-52-96	GEAR and SNAP RING PACKAGE, PINION SHAFT Part No. 2275 557 Consists of: 1 Gear, Pinion Shaft 1 - 2095 117 Snap Ring, Pinion Shaft Gear Retaining 1 Washer, Pinion Shaft Gear Friction		FIELD SERIES COIL PACKAGE Part No. 2421 474 Consists of: 1 Coil, Field Series 4 Insulator, Field Pole 1 Rivet, Field Series Coil Ground 1 Washer



Bindicates parts not listed in any previous parts book.

^{*} Indicates change or addition.

CODE	PART NAME AND PART NUMBER	CODE	PART NAME AND PART NUMBER
	'		
8-52-341	CONTACT and COVER GASKET PACKAGE, SOLENOID Part No. 2084 091 Consists of: 1 Contact, Solenoid 1 Gasket, Cover 1 Spring, Return 1 Spring, Solenoid Switch, Outer	8-55-1	Cont'd LAMP PACKAGE, TAIL STOP and TURN SIGNAL, LEFT Part No. 2298 894 Consists of: 1 Lamp 4 - 273 292 Nut 2 - 6010 008 Nut and Seal
8-52-342	CONTACT and SPRING PACKAGE, SOLENOID SWITCH Part No. 2275 553 Consists of: 1 Contact, Solenoid Switch 1 Spring, Solenoid Switch, Outer 1 Spring, Return		LAMP PACKAGE, TAIL, STOP and TURN SIGNAL, RIGHT Part No. 2299 347 Consists of: 3 - 6023 272 J/Nut 1 Lamp 2 - 9418 009 Screw 1 - 9418 010 Screw LAMP PACKAGE, TAIL,
8-52-344	COVER and GASKET PACKAGE, SOLENOID . Part No. 2084 090 Consists of: 1 Cover 1 Gasket, Cover		STOP and TURN SIGNAL, LEFT Part No. 2299 348 Consists of: 3 - 6023 272 J/Nut 1 Lamp
8-52-345	SOLENOID PACKAGE Part No. 2275 554		2 - 9418 009 Screw 1 - 9418 010 Screw LAMP PACKAGE, TAIL, STOP and TURN SIGNAL, RIGHT . Part No. 2421 144 Consists of: 1 - 151 567 Bulb 1 Housing 1 Lens 3 - 6014 023 J/Nut 6 Screw
8-52-354	STUD PACKAGE, SOLENOID TERMINAL RELAY Part No. 2084 094 Consists of: 1 Insulator, Relay Stud 1 - 120 622 Nut, Hex 1 Stud, Terminal Relay 1 - 9414 106 Washer, Lock 1 Washer, Relay Stud Spacing STUD and SEAL PACKAGE, SOLENOID TERMINAL RELAY Part No. 2421 837 Consists of:		LAMP PACKAGE, TAIL, STOP and TURN SIGNAL, LEFT Part No. 2421 145 Consists of: 1 - 151 567 Bulb 1 Housing 1 Lens 3 - 6014 023 J/Nut 6 Screw LAMP PACKAGE, TAIL, STOP and TURN SIGNAL, RIGHT Part No. 2421 148 Consists of: 1 - 151 567 Bulb
8-55-1	1 - 6022 377 Screw, Grounding 1 - 2098 660 Seal, Solenoid Contact 1 Sealer, Brush Plate 1 Stud, Terminal Relay 1 Washer, Battery Stud Sealing 1 Washer, Relay Stud Insulating LAMP PACKAGE, TAIL, STOP and TURN SIGNAL, RIGHT Part No. 2298 893 Consists of: 1 Lamp 4 - 273 292 Nut 2 - 6010 008 Nut and Seal		1 - 151 567 Bulb 1 Gasket, Housing 1 - 2243 094 Gasket, Lens 1 Housing and Socket 3 - 6014 023 J/Nut 1 Lens and Bezel 3 - 1878 117 Screw 3 - 168 595 Screw 1 Wick LAMP PACKAGE, TAIL, STOP and TURN SIGNAL, LEFT Part No. 2421 149 Consists of: 1 - 151 567 Bulb Gasket, Housing (Pkg. Cont'd)



CODE	PART NAME AND PART NUMBER	CODE	PART NAME AND PART NUMBER
3-55-1	Cont'd	8-55-1	Cont'd
	1 - 2243 094 Gasket, Lens		4 - 6023 111 J/Nut
	1 Housing and Socket		4 Screw, Attaching
	3 - 6014 023 J/Nut		4 Screw, Housing to Body
	1 Lens and Bezel	}	TARE PAGE OF THE
	3 - 1878 117 Screw	Ì	LAMP PACKAGE, TAIL,
	3 - 168 595 Screw		STOP and TURN SIGNAL,
	1 Wick		RIGHT Part No. 2448 63 Consists of:
	LAMP PACKAGE, TAIL, STOP	ŀ	1 Lamp
	and TURN SIGNAL Part No. 2421 182]	3 - 6023 251 Nut
	Consists of:	į	1 - 6023 185 Washer
	1 - 151 567 Bulb		-
	1 Housing		LAMP PACKAGE, TAIL,
	3 - 6023 481 J/Nut	ļ	STOP and TURN SIGNAL,
	1 Lens	1	LEFT Part No. 2448 63
	6 Screw	1	Consists of:
			1 Lamp 3 - 6023 251 Nut
	LAMP PACKAGE, TAIL,		1 - 6023 185 Washer
	STOP and TURN		1 - 0020 IOS WASHEI
	SIGNAL Part No. 2421 184 Consists of:	8-55-34	EXTENSION and GASKET
	1 - 151 567 Bulb] " " " " " " " " " " " " " " " " " " "	PACKAGE, TAIL, STOP
	1 Gasket, Housing to Body		and TURN SIGNAL LAMP,
	1 Gasket, Lens to Housing		RIGHT Part No. 2448 61
	1 Housing, Socket and Cable	ļ	Consists of:
	3 J/Nut	1	1 Extension
	1 Lens and Bezel		3 Washer, Sealing
	3 - 1903 385 Screw		1 Welt
	3 - 9414 713 Screw		TYMPAIGEOL I GAOTEDO
	1 Wick		EXTENSION and GASKET
	TAND DAOWAGE MAY	1	PACKAGE, TAIL, STOP and TURN SIGNAL LAMP,
	LAMP PACKAGE, TAIL,	Ì	LEFT Part No. 2448 61
	STOP and TURN SIGNAL, RIGHT Part No. 2421 460		Consists of:
	Consists of:		1 Extension
	1 Gasket, Housing to Body	ļ	3 Washer, Sealing
	1 Gasket, Lens		1 Welt
	1 Housing and Socket	1	
	1 Lens	8-55-63	SPRING, INSULATOR and
	2 - 6023 282 Screw	,	CONTACT PACKAGE,
	2 - 9418 260 Screw		TAIL, STOP and TURN
	1 Screw		SIGNAL LAMP SOCKET Part No. 2198 86
	1 Wick	1	Consists of:
	TANKE TAKEN TAKE		1 Contact 1 Insulator
	LAMP PACKAGE, TAIL,		1 Spring
	STOP and TURN SIGNAL, LEFT Part No. 2421 461		1 - v spring
	Consists of:	8-55-136	HOUSING PACKAGE,
	1 Gasket, Housing to Body	0-00-100	TAIL, STOP and TURN
	1 Gasket, Lens		SIGNAL LAMP, RIGHT . Part No. 2298 89
	1 Housing and Socket		Consists of:
	1 Lens		1 Gasket
	2 - 6023 282 Screw	}	1 Housing and Stud
	2 - 9418 260 Screw		
	1 Screw	1	HOUSING PACKAGE,
	1 Wick		TAIL, STOP and TURN SIGNAL LAMP, LEFT . Part No. 2298 89
	TARES DAGE CE CAT		Consists of:
	LAMP PACKAGE, TAIL,	ļ	1 Gasket
	STOP and TURN SIGNAL Part No. 2421 814		1 Housing and Stud
	Consists of:		T =
	1 Bezel and Lens 1 Housing	ļ	



Elndicates parts not listed in any previous parts book.

* Indicates change or addition.

PART NAME AND PART NUMBER

CODE

CODE

PART NAME AND PART NUMBER

L	:	
8-55-136	Cont'd	8-55-158 Cont'd
	HOUSING PACKAGE,	1 Gasket, Lens
	TAIL, STOP, TURN	1 Lens
	SIGNAL and BACK-UP	1 Welt
	LAMP, RIGHT Part No. 2421 467	DETEL I DNC and
	Consists of:	BEZEL, LENS and
	1 Gasket, Back-Up Lamp	GASKET PACKAGE, TAIL, STOP and
	Housing 1 Gasket, Tail, Stop and	TURN SIGNAL LAMP,
	Turn Signal Lamp Housing	RIGHT Part No. *2421 180
	1 Housing and Stud	Consists of:
	9 - 273 292 Nut	1 - 2243 094 Gasket, Lens and Bezel
	12 Screw	1 Lens and Bezel
	9 - 6022 013 Washer	į
	1 Welt	BEZEL, LENS and
		GASKET PACKAGE,
	HOUSING PACKAGE,	TAIL, STOP and
	TAIL, STOP, TURN	TURN SIGNAL LAMP,
	SIGNAL and BACK-UP	LEFT Part No. *2421 181
	LAMP, LEFT Part No. 2421 468 Consists of:	Consists of:
	1 Gasket, Back-Up Lamp	1 - 2243 094 Gasket, Lens and Bezel 1 Lens and Bezel
	Housing	1 Lens and Bezei
	1 Gasket, Tail, Stop and	RETUI IENS and
	Turn Signal Lamp Housing	BEZEL, LENS and GASKET PACKAGE, TAIL,
	1 Housing and Stud	STOP and TURN SIGNAL
	8 - 273 292 Nut	LAMP Part No. 2421 185
	12 Screw	Consists of:
	8 - 6022 013 Washer 1 Welt	1 Gasket, Lens and Bezel to
		Housing 1 Lens and Bezel
	HOUSING PACKAGE, TAIL,	
	STOP and TURN SIGNAL LAMP Part No. 2448 619	BEZEL, LENS and
	Consists of:	GASKET PACKAGE, TAIL,
	1 Gasket, Housing	STOP and TURN SIGNAL
	1 Housing	LAMP Part No. 2421 477
•	4 - 6023 539 Nut, Bezel Stud Attaching	Consists of: 1 Bezel and Lens
	3 - 9411 629 Screw, Extension Attaching	1 Gasket, Bezel and Lens
	4 - 6023 867 Screw, Housing to Bezel	1 = ==== Oasket, Dezer und Zeno
	Attaching	BEZEL and REFLECTOR
	4 - 9418 831 Screw, Bezel to Back-Up	PACKAGE, TAIL, STOP
	Lens Attaching	and TURN SIGNAL LAMP Part No. 2421 815
	5 - 6023 185 Washer, Cup 2 Washer, Bezel Drive Stud	Consists of:
	Upper Sealing	1 Bezel
	2 - 6022 007 Washer, Bezel Sealing	1 Reflector, Button
3-55-158	BEZEL, LENS and	1 Retainer, Reflector
, 00 200	GASKET PACKAGE,	BEZEL and HOUSING
	TAIL, STOP and TURN	PACKAGE, TAIL LAMP,
	SIGNAL LAMP, RIGHT. Part No. 2299 349	RIGHT Part No. 2421 839 Consists of:
	Consists of:	1 Bezel, Housing
	1 Bezel	1 Housing
	1 Gasket, Reflex	2 - 6023 111 J/Nut, Housing to Panel
	1 Gasket, Lens 1 Lens	Attaching
	777-14	2 Nut, Bezel to Lens
	1 welt BEZEL, LENS and	Attaching
	GASKET PACKAGE, TAIL,	2 - 6000 286 Nut, Housing to Panel
	STOP and TURN SIGNAL	Attaching
	LAMP, LEFT Part No. 2421 100	4 - 6023 633 Screw, Tail Lamp Attaching
	Consists of:	2 Screw, Housing to Panel
	1 Bezel	Attaching
	1 Gasket, Reflex	2 - 9418 480 Screw, Housing to Panel
	(Pkg. Cont'd)	Attaching
	l l	

PARTS PAC	CKAGES 1963 PASSENGER C	AK PAK	13 CATALOG	Page PK-21
CODE	PART NAME AND PART NUMBER	CODE	PART NAME AND PART	NUMBER
	:			
8-55-158 C	Cont'd	8-55-158	Cont'd	

3-55-158		8
	BEZEL and HOUSING	
	PACKAGE, TAIL LAMP,	
	LEFT Part No. 2421 840	
	Consists of: 1 Bezel, Housing	
	1 Housing	
	2 - 6023 111 J/Nut, Housing to Panel	-
	Attaching	1
	2 Nut, Bezel to Lens	
	Attaching	
	2 - 6000 286 Nut, Housing to Panel	}
	Attaching	1
	4 - 6023 633 Screw, Tail Lamp Attaching	
	2 Screw, Housing to Panel	-
	Attaching	}
	2 - 9418 480 Screw, Housing to Panel	}
	Attaching	į
		-
	BEZEL and HOUSING	}
	PACKAGE, TAIL, STOP	
	and TURN SIGNAL LAMP,	
	RIGHT Part No. 2421 843	
	Consists of:	1
	1 Bezel, Housing	İ
	1 Housing	
	4 - 6023 111 J/Nut, Housing to Panel Attaching	
	2 Nut, Bezel to Lens	Į
	Attaching	
	4 - 9418 480 Screw, Housing to Panel	
	Attaching	
	4 - 6023 633 Screw, Lamp Attaching	
	BEZEL and HOUSING	
	PACKAGE, TAIL, STOP	
	and TURN SIGNAL LAMP,	İ
	LEFT Part No. 2421 844	1
	Consists of:	ì
	1 Bezel, Housing	ļ
	1 Housing	
	4 - 6023 111 J/Nut, Housing to Panel	
	Attaching	
	2 Nut, Bezel to Lens	8
	Attaching	1
	4 - 9418 480 Screw, Housing to Panel	1
	Attaching	
	4 - 6023 633 Screw, Lamp Attaching	
	BEZEL and GASKET	j
	PACKAGE, TAIL, STOP,	
	TURN SIGNAL, and BACK-	-
	UP LAMP, RIGHT Part No. 2448 615	
	Consists of: 1 Bezel and Stud	
	1 Gasket, Housing to Lens 1 Gasket, Lens Reflex	
	1 Gasket, Back-Up Lamp to Quarter Panel	
	Quarter Paner 1 Welt	
	T ##CIL	

	Cont'd
	BEZEL and GASKET
	PACKAGE, TAIL, STOP,
	TURN SIGNAL and BACK-
	UP LAMP, LEFT Part No. 2448 616 Consists of:
	1 Bezel and Stud
	1 Gasket, Housing to Lens
	1 Gasket, Lens Reflex
	1 Gasket, Back-Up Lamp to
	Quarter Panel
	1 Welt
	BEZEL, LENS and GASKET
	PACKAGE, TAIL, STOP
	and TURN SIGNAL LAMP Part No. 2448 617 Consists of:
	1 Bezel and Lens
	1 Gasket, Lens Reflex
	1 Gasket, Housing to Lens
	1 Wick
	BEZEL, LENS and
	GASKET PACKAGE,
	TAIL, STOP and TURN SIGNAL LAMP, RIGHT Part No. *2448 637
	Consists of:
	1 Bezel
	1 Gasket, Lamp Reflex
	1 Gasket, Lens
	1 Lens
	1 - 2424 882 Welt
	BEZEL, LENS and GASKET PACKAGE, TAIL, STOP and TURN SIGNAL LAMP, LEFT. Part No. *2448 638
	Consists of: 1 Bezel 1 Gasket, Lamp Reflex 1 Gasket, Lens 1 Lens
	1 Bezel 1 Gasket, Lamp Reflex 1 Gasket, Lens
8-55-194	1 Bezel 1 Gasket, Lamp Reflex 1 Gasket, Lens 1 Lens 1 - 2424 882 Welt LENS and GASKET
8-55-194	1 Bezel 1 Gasket, Lamp Reflex 1 Gasket, Lens 1 Lens 1 - 2424 882 Welt LENS and GASKET PACKAGE, TAIL, STOP
8-55-194	1 Bezel 1 Gasket, Lamp Reflex 1 Gasket, Lens 1 Lens 1 - 2424 882 Welt LENS and GASKET PACKAGE, TAIL, STOP and TURN SIGNAL LAMP,
8-55-194	1 Bezel 1 Gasket, Lamp Reflex 1 Gasket, Lens 1 Lens 1 - 2424 882 Welt LENS and GASKET PACKAGE, TAIL, STOP and TURN SIGNAL LAMP, RIGHT Part No. 2298 897
8-55-194	1 Bezel 1 Gasket, Lamp Reflex 1 Gasket, Lens 1 Lens 1 - 2424 882 Welt LENS and GASKET PACKAGE, TAIL, STOP and TURN SIGNAL LAMP, RIGHT Part No. 2298 897 Consists of:
8-55-194	1 Bezel 1 Gasket, Lamp Reflex 1 Gasket, Lens 1 Lens 1 - 2424 882 Welt LENS and GASKET PACKAGE, TAIL, STOP and TURN SIGNAL LAMP, RIGHT Part No. 2298 897 Consists of: 1 Gasket, Lens
8-55-194	1 Bezel 1 Gasket, Lamp Reflex 1 Gasket, Lens 1 Lens 1 - 2424 882 Welt LENS and GASKET PACKAGE, TAIL, STOP and TURN SIGNAL LAMP, RIGHT Part No. 2298 897 Consists of: 1 Gasket, Lens 1 Lens
8-55-194	1 Bezel 1 Gasket, Lamp Reflex 1 Gasket, Lens 1 Lens 1 - 2424 882 Welt LENS and GASKET PACKAGE, TAIL, STOP and TURN SIGNAL LAMP, RIGHT Part No. 2298 897 Consists of: 1 Gasket, Lens 1 Lens LENS and GASKET
8-55-194	1 Bezel 1 Gasket, Lamp Reflex 1 Gasket, Lens 1 Lens 1 - 2424 882 Welt LENS and GASKET PACKAGE, TAIL, STOP and TURN SIGNAL LAMP, RIGHT Part No. 2298 897 Consists of: 1 Gasket, Lens 1 Lens LENS and GASKET PACKAGE, TAIL, STOP
8-55-194	1 Bezel 1 Gasket, Lamp Reflex 1 Gasket, Lens 1 Lens 1 - 2424 882 Welt LENS and GASKET PACKAGE, TAIL, STOP and TURN SIGNAL LAMP, RIGHT Part No. 2298 897 Consists of: 1 Gasket, Lens 1 Lens LENS and GASKET PACKAGE, TAIL, STOP and TURN SIGNAL LAMP,
8-55-194	1 Bezel 1 Gasket, Lamp Reflex 1 Gasket, Lens 1 Lens 1 - 2424 882 Welt LENS and GASKET PACKAGE, TAIL, STOP and TURN SIGNAL LAMP, RIGHT Part No. 2298 897 Consists of: 1 Gasket, Lens 1 Lens LENS and GASKET PACKAGE, TAIL, STOP
8-55-194	1 Bezel 1 Gasket, Lamp Reflex 1 Gasket, Lens 1 Lens 1 - 2424 882 Welt LENS and GASKET PACKAGE, TAIL, STOP and TURN SIGNAL LAMP, RIGHT Part No. 2298 897 Consists of: 1 Gasket, Lens 1 Lens LENS and GASKET PACKAGE, TAIL, STOP and TURN SIGNAL LAMP, LEFT
8-55-194	1 Bezel 1 Gasket, Lamp Reflex 1 Gasket, Lens 1 Lens 1 - 2424 882 Welt LENS and GASKET PACKAGE, TAIL, STOP and TURN SIGNAL LAMP, RIGHT Part No. 2298 897 Consists of: 1 Gasket, Lens 1 Lens LENS and GASKET PACKAGE, TAIL, STOP and TURN SIGNAL LAMP, LEFT Part No. 2298 898 Consists of:
8-55-194	1 Bezel 1 Gasket, Lamp Reflex 1 Gasket, Lens 1 Lens 1 - 2424 882 Welt LENS and GASKET PACKAGE, TAIL, STOP and TURN SIGNAL LAMP, RIGHT Part No. 2298 897 Consists of: 1 Gasket, Lens 1 Lens LENS and GASKET PACKAGE, TAIL, STOP and TURN SIGNAL LAMP, LEFT Part No. 2298 898 Consists of: 1 Gasket, Lens 1 Lens LENS and GASKET PACKAGE, TAIL, STOP and TURN SIGNAL LAMP, LEFT Part No. 2298 898 Consists of: 1 Gasket, Lens 1 Lens LENS and GASKET
8-55-194	1 Bezel 1 Gasket, Lamp Reflex 1 Gasket, Lens 1 Lens 1 - 2424 882 Welt LENS and GASKET PACKAGE, TAIL, STOP and TURN SIGNAL LAMP, RIGHT Part No. 2298 897 Consists of: 1 Gasket, Lens 1 Lens LENS and GASKET PACKAGE, TAIL, STOP and TURN SIGNAL LAMP, LEFT Part No. 2298 898 Consists of: 1 Gasket, Lens 1 Lens LEFT Part No. 2298 898 Consists of: 1 Gasket, Lens 1 Gasket, Lens 1 Lens LENS and GASKET PACKAGE, TAIL, STOP
8-55-194	1 Bezel 1 Gasket, Lamp Reflex 1 Gasket, Lens 1 Lens 1 - 2424 882 Welt LENS and GASKET PACKAGE, TAIL, STOP and TURN SIGNAL LAMP, RIGHT Part No. 2298 897 Consists of: 1 Gasket, Lens 1 Lens LENS and GASKET PACKAGE, TAIL, STOP and TURN SIGNAL LAMP, LEFT Part No. 2298 898 Consists of: 1 Gasket, Lens 1 Gasket, Lens LEFT Part No. 2298 898 Consists of: 1 Gasket, Lens 1 Gasket, Lens 1 Lens LENS and GASKET PACKAGE, TAIL, STOP and TURN SIGNAL LAMP,
8-55-194	1 Bezel 1 Gasket, Lamp Reflex 1 Gasket, Lens 1 Lens 1 - 2424 882 Welt LENS and GASKET PACKAGE, TAIL, STOP and TURN SIGNAL LAMP, RIGHT Part No. 2298 897 Consists of: 1 Gasket, Lens 1 Lens LENS and GASKET PACKAGE, TAIL, STOP and TURN SIGNAL LAMP, LEFT Part No. 2298 898 Consists of: 1 Gasket, Lens 1 Gasket, Lens 1 Lens LENS and GASKET PACKAGE, TAIL, STOP and TURN SIGNAL LAMP, LENS and GASKET PACKAGE, TAIL, STOP and TURN SIGNAL LAMP, RIGHT Part No. 2279 934
8-55-194	1 Bezel 1 Gasket, Lamp Reflex 1 Gasket, Lens 1 Lens 1 - 2424 882 Welt LENS and GASKET PACKAGE, TAIL, STOP and TURN SIGNAL LAMP, RIGHT Part No. 2298 897 Consists of: 1 Gasket, Lens 1 Lens LENS and GASKET PACKAGE, TAIL, STOP and TURN SIGNAL LAMP, LEFT Part No. 2298 898 Consists of: 1 Gasket, Lens 1 Gasket, Lens 1 Lens LENS and GASKET PACKAGE, TAIL, STOP and TURN SIGNAL LAMP, LEFS and GASKET PACKAGE, TAIL, STOP and TURN SIGNAL LAMP, RIGHT
8-55-194	1 Bezel 1 Gasket, Lamp Reflex 1 Gasket, Lens 1 Lens 1 - 2424 882 Welt LENS and GASKET PACKAGE, TAIL, STOP and TURN SIGNAL LAMP, RIGHT Part No. 2298 897 Consists of: 1 Gasket, Lens 1 Lens LENS and GASKET PACKAGE, TAIL, STOP and TURN SIGNAL LAMP, LEFT Part No. 2298 898 Consists of: 1 Gasket, Lens 1 Gasket, Lens 1 Lens LENS and GASKET PACKAGE, TAIL, STOP and TURN SIGNAL LAMP, LENS and GASKET PACKAGE, TAIL, STOP and TURN SIGNAL LAMP, RIGHT Part No. 2279 934



[★] Indicates use as required.

☐ Indicates parts not listed in any previous parts book.

* Indicates change or addition.

Printed in U.S.A.

Prices and specifications subject to change without notice. Jan. 3, 1964 Supersedes Dec. 14, 1962.

1963 PASSENGER CAR PARTS CATALOG PARTS PACKAGES

CODE	PART NAME AND PART NUMBER	CODE	PART NAME AND PART NUMBER
-55-194	Cont'd	8-55-194	Cont'd
	LENS and GASKET		LENS and GASKET
	PACKAGE, TAIL, STOP		PACKAGE, TAIL, STOP
	and TURN SIGNAL LAMP,		and TURN SIGNAL LAMP Part No. 2421 45
	LEFT Part No. 2279 935		Consists of:
	Consists of:		1 Gasket, Lens
	1 - 2189 548 Gasket, Lens		1 Lens
	1 Lens		
			LENS and GASKET
	LENS and GASKET		PACKAGE, TAIL, STOP
	PACKAGE, TAIL, STOP		and TURN SIGNAL LAMP,
	and TURN SIGNAL LAMP Part No. 2299 311		RIGHT Part No. 2421 46
	Consists of:		Consists of:
	1 Gasket, Lens		1 Gasket, Lens
	1 Gasket, Reflex		1 Lens
	1 Lens		
	1 Welt		LENS and GASKET
			PACKAGE, TAIL, STOP
	LENS and GASKET,		and TURN SIGNAL LAMP,
	PACKAGE, TAIL, STOP		LEFT Part No. 2421 47
	and TURN SIGNAL LAMP Part No. 2299 344		Consists of:
	Consists of:		1 Gasket, Lens
	1 Gasket, Lens		1 Lens
	1 Lens		I Deng
	i Dens		LENS and GASKET
	LENS and GASKET		
	PACKAGE, TAIL, STOP		PACKAGE, TAIL, STOP
			and TURN SIGNAL LAMP Part No. 2421 81
	and TURN SIGNAL LAMP,		Consists of:
	RIGHT Part No. 2421 101		1 - 2422 698 Gasket, Lens
	Consists of:		1 Lens
	1 Gasket, Lens		
	1 Gasket, Reflex		LENS and GASKET
•	1 Lens		PACKAGE, TAIL, STOP
	1 Welt		and TURN SIGNAL LAMP,
	•		RIGHT Part No. 2421 8
	LENS and GASKET		Consists of:
	PACKAGE, TAIL, STOP		1 Gasket, Lens
•	and TURN SIGNAL LAMP,		1 Lens
	LEFT Part No. 2421 102		LENS and GASKET
	Consists of:		PACKAGE, TAIL, STOP
	1 Gasket, Lens		and TURN SIGNAL LAMP,
	1 Gasket, Reflex		LEFT Part No. 2421 8;
	1 Lens		Consists of:
	1 Welt		1 Gasket, Lens
			1 Lens
	LENS and GASKET PACKAGE,		
	TAIL, STOP and TURN		LENS and GASKET
	SIGNAL LAMP, RIGHT. Part No. 2421 146		PACKAGE, TAIL LAMP,
	Consists of:		RIGHT Part No. 2421 84
	1 - 2243 094 Gasket		Consists of:
	1 Lens		1 Gasket, Lens
	1 Della		1 Lens
	I TIME and CACKET DACKACE		LENS and GASKET
	LENS and GASKET PACKAGE,		PACKAGE, TAIL LAMP,
	TAIL, STOP and TURN SIGNAL		·
	LAMP, LEFT Part No. 2421 147		LEFT Part No. 2421 84
	Consists of:		Consists of:
	1 - 2243 094 Gasket		1 Gasket, Lens
	1 Lens		1 Lens
			LENS and GASKET
	LENS and GASKET PACKAGE,		PACKAGE, TAIL, STOP
	TAIL, STOP and TURN		and TURN SIGNAL LAMP,
	SIGNAL LAMP Part No. 2421 183		RIGHT Part No. 2421 84
	Consists of:		Consists of:
	1 - 2243 084 Gasket		1 - 2422 727 Gasket, Lens
	1 - 4440 U04 GASKET		1 - 2422 (2) Gasket, Lens

★ Indicates use as required.

Numerals in parentheses () refer to notes.

Printed in U.S.A.

El Indicates parts not listed in any previous parts book. Jan. 3, 1964 Supersedes Sept. 4, 1962.

Prices and specifications subject to change without notice. * Indicates change or addition.

Page PK-22

S-55-194 Contid LENS and GASKET LENS and GASKET PACKAGE, TAIL, STOP and TURN SIGNAL LAMP, Left Lens 1 Lens L	CODE	PART NAME AND PART NUMBER	CODE	PART NAME AND PART NUMBER
LENS and GASKET PACKAGE, TAIL, STOP and TURN SIGNAL LAMP, LEFT				
LAMP	8-55-194	LENS and GASKET	8-56-8	
Consists of:		and TURN SIGNAL LAMP,		LAMP Part No. 2298 852
S-55-219 REFLECTOR PACKAGE, TAIL, STOP and TURN SIGNAL LAMP Part No. 2421 816 Consists of: 1 Retainer, Reflector 1 Retainer, Reflector 1 Retainer, Reflector 1 Retainer, Reflector 1 Retainer, Reflector 1 Retainer, Reflector 1 Spacer 1 Spa		Consists of:		1 Gasket, Lens
SIGNAL LAMP	8-55-219	REFLECTOR PACKAGE,		
1		SIGNÁL LAMP Part No. 2421 816 Consists of:		LAMP, RIGHT Part No. 2299 336 Consists of:
SIGNAL LAMP		1 Retainer, Reflector REFLECTOR PACKAGE,		1 Lens
1 Button, Reflector 1 Retainer, Reflector Button 1		SIGNAL LAMP Part No. 2421 833		LENS and GASKET
INSERT and EXTENSION PACKAGE, TAIL, STOP and TURN SIGNAL LAMP BEZEL, RIGHT PACKAGE, BACK-UP LAMP LAM		1 Button, Reflector	!	LAMP, LÉFT Part No. 2299 337
BEZEL, RIGHT	8-55 -33 5	PACKAGE, TAIL, STOP		1 - 2243 158 Gasket
1 Extension, Bezel 1 Insert, Bezel Extension 3 Caset, Mounting 1 Caset, Mounting 1 Caset, Lens 1		BEZEL, RIGHT Part No. 2279 932	ţ	
NNSERT and EXTENSION		1 Insert, Bezel Extension		
and TURN SIGNAL LAMP BEZEL, LEFT		INSERT and EXTENSION		1 Gasket, Lens
1		BEZEL, LEFT Part No. 2279 933		LENS and GASKET
8-56-1 LAMP PACKAGE, BACK- UP, RIGHT Part No. 2421 462 Consists of: 1		1 Extension, Bezel 1 Insert, Bezel Extension		LAMP, RIGHT Part No. 2421 464
1 Gasket, Housing to Body 1 Gasket, Lens 1 Gasket, Lens 1 Housing and Socket 2 - 6014 023 J/Nut 1 Lens 2 - 9418 260 Screw 2 - 6023 282 Screw 2 - 6023 282 Screw 4 LAMP PACKAGE, BACK-UP 4 LAMP PACKAGE, BACK-UP 5 LAMP PACKAGE, BACK-UP 6 LAMP PACKAGE, BACK-UP 7 LAMP, LEFT Gasket, Lens 1 Gasket, Lens 1 Gasket, Lens 1 Gasket, Lens 1 Housing and Socket 2 - 6014 023 J/Nut 1 Housing and Socket 2 - 9418 260 Screw 2 - 6023 282 Screw 4 LENS and GASKET 4 Lens 4 LENS and GASKET 5 - 6023 282 Screw 5 - 6023 282 Screw 6 - 6023 282 Screw 7 - Fart No. 2421 463 6 - 6023 282 Screw 7 Lens 6 - 603 636KET 7 Lens 6 - 603 636KET 7 Lens 6 - 603 636KET 7 Lens 7 Lens 8 - 56-8 LENS and GASKET 7 Lens 8 - 56-8 LENS and GASKET 7 Lens 8 - 56-8 LENS and GASKET 7 Lens 8 - 56-8 LENS and GASKET 7 Lens 8 - 56-8 LENS and GASKET 8 - 6023 282 Screw 1 Gasket, Lens 1 Gas	8-56-1	LAMP PACKAGE, BACK- UP, RIGHT Part No. 2421 462		
1		1 Gasket, Housing to Body		PACKAGE, BACK-UP
2 - 9418 260 Screw 2 - 6023 282 Screw 1 Wick LAMP PACKAGE, BACK- UP, LEFT Part No. 2421 463 Consists of: 1 Gasket, Housing to Body 1 Gasket, Lens 1 Housing and Socket 2 - 6014 023 J/Nut 1 Lens 2 - 9418 260 Screw 2 - 9418 260 Screw 1 Wick 8-56-8 LENS and GASKET PACKAGE, BACK-UP LAMP, LEFT Part No. 2421 46 Consists of: 1 Lens 1 Lens 1 Lens 1 Lens 1 Gasket, Lens 1 Lens 1 Lens 1 Lens 1 Gasket, Lens 1 Lens 1 Gasket, Lens 1 Lens 1 Gasket, Lens 1 Casket, Lens 1 Lens 1 Lens 1 Casket, Lens 1 Lens 1 Casket, Lens 1 Lens 1 Casket, Lens 1 Lens 1 Lens 1 Casket, Lens 1 Lens 1 Casket, Lens 1 Ca		1 Housing and Socket 2 - 6014 023 J/Nut		Consists of:
1 Wick LAMP PACKAGE, BACK-UP LAMP, RIGHT Part No. 2421 463 Consists of: 1 Gasket, Housing to Body 1 Gasket, Lens 1 Housing and Socket 2 - 6014 023 J/Nut 1 Lens 2 - 9418 260 Screw 2 - 6023 282 Screw 1 Wick 8-56-8 LENS and GASKET PACKAGE, BACK-UP LAMP Wick LENS and GASKET PACKAGE, BACK-UP Consists of: 1 Gasket, Lens Consists of: 1 Gasket, Lens 1 Gasket, Lens LENS and GASKET PACKAGE, BACK-UP LAMP Part No. 2421 49 LENS and GASKET PACKAGE, BACK-UP LAMP Part No. 2279 915 Consists of: 1 - 2255 126 Gasket 1 - 2255 324 Gasket		2 - 9418 260 Screw		1 Lens
UP, LEFT Part No. 2421 463 Consists of: 1 Gasket, Housing to Body 1 Housing and Socket 2 - 6014 023 J/Nut 1 Lens 2 - 9418 260 Screw 2 - 6023 282 Screw 1 Wick 8-56-8 LENS and GASKET PACKAGE, BACK-UP LAMP Part No. 2279 915 Consists of: 1 - 2255 126 Gasket 1 - 2255 324 Gasket		1 Wick		
1 Gasket, Housing to Body 1 Gasket, Lens 1 Housing and Socket 2 - 6014 023 J/Nut 1 Lens 2 - 9418 260 Screw 2 - 6023 282 Screw 1 Wick 8-56-8 LENS and GASKET PACKAGE, BACK-UP LAMP LAMP LENS and GASKET PACKAGE, BACK-UP LAMP LAMP LAMP LENS and GASKET PACKAGE, BACK-UP LAMP LAMP LAMP LAMP LAMP LAMP LAMP LAM		UP, LEFT Part No. 2421 463 Consists of:		1 Gasket, Lens
2 - 6014 023 J/Nut 1 Lens 2 - 9418 260 Screw 2 - 6023 282 Screw 1 Wick 8-56-8 LENS and GASKET PACKAGE, BACK-UP LAMP Part No. 2279 915 Consists cf: 1 - 2255 126 Gasket 1 - 2255 126 Gasket 1 - 2255 324 Gasket		1 Gasket, Lens		_
2 - 9418 260 Screw 2 - 6023 282 Screw 1 Wick 8-56-8 LENS and GASKET PACKAGE, BACK-UP LAMP Part No. 2279 915 Consists cf: 1 - 2255 126 Gasket 1 - 2255 126 Gasket 1 - 2255 126 Gasket 1 - 2255 324 Gasket		2 - 6014 023 J/Nut		LAMP, LEFT Part No. 2421 472
8-56-8 LENS and GASKET PACKAGE, BACK-UP LAMP Part No. 2279 915 Consists cf: 1 - 2255 126 Gasket 1 - 2255 324 Gasket 1 - 2255 324 Gasket		2 - 6023 282 Screw		1 Gasket, Lens
LAMP Part No. 2279 915 Consists of: 1 - 2255 126 Gasket 1 - 2255 324 Gasket 1 - 2255 324 Gasket	8-56-8	LENS and GASKET PACKAGE, BACK-UP		
1 - 2100 521 Cooket Long		Consists cf:		LAMP Part No. 2421 499 Consists of:
1 Lens		1 - 2189 521 Gasket, Lens		1 - 2255 324 Gasket 1 Lens



^{*} Indicates use as required.

[∃] Indicates parts not listed in any previous parts book.

* Indicates change or addition.

CODE	PART NAME AND PART NUMBER	CODE	PART NAME AND PART NUMBER
	,		
8-56-8	Cont'd LENS and GASKET	9-01-5	Cont'd 1 - 1947 797 Gasket, Air Cleaner to
	PACKAGE, BACK-UP LAMP Part No. 2421 801		Carburetor 1 - 637 191 Gasket, Carburetor Flange
	Consists of:		1 - 1947 554 Gasket, Chain Case Cover
	1 Gasket, Lens 1 Lens		 1 - 1947 578 Gasket, Cylinder Head 1 - 2121 244 Gasket, Cylinder Head
	LENS and GASKET PACKAGE, BACK-UP		Cover 1 - 1947 671 Gasket, Cylinder Water Outlet Elbow
	LAMP, RIGHT Part No. 2421 802 Consists of:		1 - 2073 792 Gasket, Exhaust Pipe Flange
	1 Gasket, Lens 1 Lens		1 - 1400 185 Gasket, Fuel Pump Flange 1 Gasket, Intake and Exhaust
	_		Manifold
	LENS and GASKET PACKAGE, BACK-UP		1 Gasket, Oil Pan, Front 1 Gasket, Oil Pan, Left
	LAMP, LEFT Part No. 2421 803		1 Gasket, Oil Pan, Rear
	Consists of:		1 Gasket, Oil Pan, Right
	1 Gasket, Lens 1 Lens		1 - 618 622 Gasket, Oil Pressure Relief Valve Cap
			1 - 2121 404 Gasket, Oil Pump Body
	LENS and GASKET		1 - 1947 521 Gasket, Water Pump Body
	PACKAGE, BACK-UP LAMP, RIGHT Part No. 2421 805 Consists of:		1 - 1947 523 Gasket, Water Pump Body Intermediate Plate
	1 Gasket		GASKET SET, ENGINE
	1 Lens		W/ALUMINUM ENGINE. Part No. 2240 628 Consists of:
	LENS and GASKET PACKAGE, BACK-UP		1 - 1947 797 Gasket, Air Cleaner to Carburetor
	LAMP, LEFT Part No. 2421 806 Consists of:		1 - 1947 554 Gasket, Chain Case Cover 1 - 2128 279 Gasket, Cylinder Head
	1 Gasket 1 Lens		1 - 2121 244 Gasket, Cylinder Head Cover
ŧ	LENS and GASKET		1 - 1947 671 Gasket, Cylinder Water Outlet Elbow
	PACKAGE, BACK-UP LAMP Part No. 2448 618		1 - 2073 792 Gasket, Exhaust Pipe Flange
	Consists of:		1 - 1400 185 Gasket, Fuel Pump Flange
	1 Gasket, Lens 1 Lens		1 - 1947 762 Gasket, Intake and Exhaust Manifold
8-56-27	SPRING, INSULATOR and		1 - 2268 264 Gasket, Intake to Exhaust Manifold
	CONTACT PACKAGE,		1 Gasket, Oil Pan, Front
	BACK-UP LAMP SOCKET Part No. 2257 100		1 Gasket, Oil Pan, Left 1 Gasket, Oil Pan, Rear
	Consists of:		1 Gasket, Oil Pan, Right
	1 Contact		1 - 618 622 Gasket, Oil Pressure
	1 Insulator		Relief Valve Cap
	1 Spring		1 - 2121 404 Gasket, Oil Pump Body 1 - 1947 521 Gasket, Water Pump Body
8-57-89	SPRING, INSULATOR and		1 - 1947 523 Gasket, Water Pump Body
	CONTACT PACKAGE, LICENSE LAMP SOCKET Part No. 2257 100		Intermediate Plate
	Consists of:		GASKET SET, ENGINE Part No. 2196 087
	1 Contact 1 Insulator		Consists of:
	1 Insulator 1 Spring		1 - 2129 012 Gasket, Chain Case Cover 2 Gasket, Cylinder Head
0.01.5			2 - 2128 407 Gasket, Cylinder Head
9-01-5	GASKET SET, ENGINE . Part No. 2196 045 Consists of:		Cover 1 Gasket, Cylinder Water
	1 - 1945 561 Gasket, Air Cleaner Cover (Pkg. Cont'd)		Outlet (Pkg. Cont'd)
	M		



CODE	PART NAME AND PART NUMBER	CODE	PART NAME AND PART NUMBER
<u> </u>	*		
-01-5	Cont'd	9-01-5	Cont'd
-01-5	2 - 1636 570 Gasket, Exhaust Pipe	1	1 - 50 082 Gasket, Cylinder Water
	Flange		Outlet Elbow
	1 - 1400 185 Gasket, Fuel Pump Flange		2 - 2401 577 Gasket, Exhaust Pipe
	1 - 1326 836 Gasket, Ignition Distributor 2 Gasket, Intake Manifold		Flange 1 - 1400 185 Gasket, Fuel Pump Flang
	1 Gasket, Intake Manifold-		2 - 2402 380 Gasket, Intake Manifold -
	Front	1	Center
	1 Gasket, Intake Manifold-	1	1 - 1326 836 Gasket, Ignition Distribu
	Rear 2 Gasket Oil Pan	ļ	2 Gasket, Intake Manifold- End
	2 Gasket, Oil Pan 2 Gasket, Oil Pan-End		1 - 1737 770 Gasket, Oil Pan
	1 - 2129 013 Gasket, Water Pump Body	1	1 - 618 622 Gasket, Oil Pressure
			Relief Valve Cap
	GASKET SET, ENGINE. Part No. 2279 976	-	1 - 1737 705 Gasket, Water Pump Bod 2 - 1737 761 Gasket, Water Pump
	Consists of: 1 - 2264 794 Gasket, Chain Case Cover		Housing to Cylinder Blo
	2 - 1851 579 Gasket, Cylinder Head	1	
	2 Gasket, Cylinder Head		GASKET SET, ENGINE . Part No. 2279
	Cover		Consists of: 1 - 2264 794 Gasket, Chain Case Cove
	1 - 50 082 Gasket, Cylinder Water Outlet Elbow		2 - 1851 579 Gasket, Cylinder Head
	2 - 1855 029 Gasket, Exhaust Pipe		2 Gasket, Cylinder Head
	Flange		Cover
	2 - 1821 640 Gasket, Exhaust Pipe		1 - 50 082 Gasket, Cylinder Water Outlet Elbow
	Flange 1 - 1400 185 Gasket, Fuel Pump Flange		2 - 1821 640 Gasket, Exhaust Pipe
	1 - 1326 836 Gasket, Ignition Distributor		Flange
	1 - 1737 709 Gasket, Intake Manifold		2 - 1855 029 Gasket, Exhaust Pipe
	1 - 1737 770 Gasket, Oil Pan		Flange
	1 - 618 622 Gasket, Oil Pressure Relief Valve Cap		1 - 1400 185 Gasket, Fuel Pump Flan 1 - 1326 836 Gasket, Ignition Distribu
	1 - 1737 705 Gasket, Water Pump Body		1 - 1851 664 Gasket, Intake Manifold
	2 - 1737 761 Gasket, Water Pump to	}	1 - 1737 770 Gasket, Oil Pan
	Cylinder Block	1	1 - 618 622 Gasket, Oil Pressure Relief Valve Cap
	GASKET SET, ENGINE Part No. 2421 396	{	1 - 1737 705 Gasket, Water Pump Boo
	Consists of:		2 - 1737 761 Gasket, Water Pump to
	1 - 2264 794 Gasket, Chain Case Cover	ł	Cylinder Block
	2 - 1859 429 Gasket, Cylinder Head]	GASKET SET, ENGINE . Part No. *2448
	2 Gasket, Cylinder Head Cover		Consists of:
	1 - 50 082 Gasket, Cylinder Water	İ	1 - 1947 797 Gasket, Air Cleaner to
	Outlet Elbow		Carburetor
	2 - 683 051 Gasket, Exhaust Pipe		1 - 1947 554 Gasket, Chain Case Cov
	Flange 2 Gasket, Exhaust Pipe		 1 - 1947 578 Gasket, Cylinder Head 1 - 2406 625 Gasket, Cylinder Head
	Flange		Cover
	1 - 1400 185 Gasket, Fuel Pump Flange		1 - 1947 671 Gasket, Cylinder Water
	1 - 1326 836 Gasket, Ignition Distributor		Outlet Elbow
	1 - 1851 664 Gasket, Intake Manifold 1 - 1737 770 Gasket, Oil Pan		1 - 2073 792 Gasket, Exhaust Pipe Flange
	1 - 618 622 Gasket, Oil Pressure		1 - 1400 185 Gasket, Fuel Pump Flan
	Relief Valve Cap		1 - 1947 762 Gasket, Intake and Exha
	1 - 1737 705 Gasket, Water Pump Body		Manifold
	2 - 1737 761 Gasket, Water Pump to Cylinder Block		1 - 2268 264 Gasket, Intake to Exhaus Manifold
	CACVET CET ENCINE Dank No. 9491 964		1 Gasket, Oil Pan, Front 1 - 2205 801 Gasket, Oil Pan Rear
	GASKET SET, ENGINE. Part No. 2421 364 Consists of:		1 - 2205 801 Gasket, Oil Pan, Rear 1 Gasket, Oil Pan, Left
	1 - 2264 794 Gasket, Chain Case Cover		1 Gasket, Oil Pan, Right
	2 - 1859 429 Gasket, Cylinder Head		1 - 618 622 Gasket, Oil Pressure
	2 Gasket, Cylinder Head Cover		Relief Valve Cap 1 - 2121 404 Gasket, Oil Pump Body
	(Pkg. Cont'd)		(Pkg. Cont

Prices and specifications subject to change without notice. Jan. 3, 1964 Supersedes Sept. 4, 1962.

Page PK-25

Printed in U.S.A.

[★] Indicates use as required.

☐ Indicates parts not listed in any previous parts book.

* Indicates change or addition.

CODE	PART NAME AND PART NUMBER	CODE	PART NAME AND PART NUMBER
9-01-5	Cont'd	9-01-5	Cont'd
3-01-0	1 - 1947 521 Gasket, Water Pump Body		1 - 50 082 Gasket, Cylinder Water Outlet Elbow
	1 – 1947 523 Gasket, Water Pump Intermediate Plate		2 - 2401 577 Gasket, Exhaust Pipe
	GASKET SET, ENGINE . Part No. *2448 715		Flange 1 - 1400 185 Gasket, Fuel Pump Flange
	Consists of: 1 - 1947 797 Gasket, Air Cleaner to Carburetor		 1 - 1326 836 Gasket, Ignition Distributor 2 - 2402 380 Gasket, Intake Manifold Center
	1 - 1947 554 Gasket, Chain Case Cover		2 Gasket, Intake Manifold, End
	1 - 2128 279 Gasket, Cylinder Head 1 - 2406 625 Gasket, Cylinder Head Cover		1 - 1737 770 Gasket, Oil Pan 1 - 618 622 Gasket, Oil Pressure
	1 - 1947 671 Gasket, Cylinder Water Outlet Elbow		Relief Valve Cap 1 - 1737 705 Gasket, Water Pump Body
	1 - 2073 792 Gasket, Exhaust Pipe Flange		2 - 1737 761 Gasket, Water Pump Housing to Cylinder Block
	 1 - 1400 185 Gasket, Fuel Pump Flange 1 - 1947 762 Gasket, Intake and Exhaust 		GASKET SET, ENGINE . Part No. *2448 779
	Manifold		Consists of:
	1 - 2268 264 Gasket, Intake to Exhaust Manifold		1 - 2264 794 Gasket, Chain Case Cover 2 - 1851 579 Gasket, Cylinder Head
	1 Gasket, Oil Pan, Front		2 - 2463 168 Gasket, Cylinder Head Cover
	1 Gasket, Oil Pan, Rear 1 Gasket, Oil Pan, Left		1 - 50 082 Gasket, Cylinder Water Outlet Elbow
	1 Gasket, Oil Pan, Right 1 - 618 622 Gasket, Oil Pressure		2 - 1821 640 Gasket Exhaust Pipe Flange
	Relief Valve Cap		2 - 1855 029 Gasket, Exhaust Pipe Flange
	1 - 2121 404 Gasket, Oil Pump Body 1 - 1947 521 Gasket, Water Pump Body		1 - 1400 185 Gasket, Fuel Pump Flange
	1 - 1947 523 Gasket, Water Pump Intermediate Plate		 1 - 1326 836 Gasket, Ignition Distributor 1 - 1851 664 Gasket, Intake Manifold 1 - 1737 770 Gasket, Oil Pan
	GASKET SET, ENGINE . Part No. *2448 777 Consists of:		1 - 618 622 Gasket, Oil Pressure Relief Valve Cap
	1 - 2264 794 Gasket, Chain Case Cover		1 - 1737 705 Gasket, Water Pump Body 2 - 1737 761 Gasket, Water Pump to
	2 - 1851 579 Gasket, Cylinder Head 2 - 2463 168 Gasket, Cylinder Head Cover		Cylinder Block
	1 - 50 082 Gasket, Cylinder Water Outlet Elbow		GASKET SET, ENGINE . Part No. *2448 781 Consists of:
	2 - 1821 640 Gasket, Exhaust Pipe		1 - 2264 794 Gasket, Chain Case Cover 2 - 1859 429 Gasket. Cylinder Head
	Flange 2 – 1855 029 Gasket, Exhaust Pipe		 2 - 1859 429 Gasket, Cylinder Head 2 - 2463 168 Gasket, Cylinder Head Cover
	Flange 1 - 1400 185 Gasket, Fuel Pump Flange		1 - 50 082 Gasket, Cylinder Water Outlet Elbow
	1 - 1326 836 Gasket, Ignition Distributor 1 - 1737 709 Gasket, Intake Manifold		2 - 683 051 Gasket, Exhaust Pipe
	1 - 1737 770 Gasket, Oil Pan 1 - 618 622 Gasket, Oil Pressure		Flange 2 Gasket, Exhaust Pipe
	Relief Valve Cap 1 - 1737 705 Gasket, Water Pump Body		Flange 1 - 1400 185 Gasket, Fuel Pump Flange
	1 - 1737 705 Gasket, Water Pump Body 2 - 1737 761 Gasket, Water Pump to		1 - 1326 836 Gasket, Ignition Distributor
	Cylinder Block		 1 - 1851 664 Gasket, Intake Manifold 4 - 1947 428 Gasket, Intake Manifold
	GASKET SET, ENGINE . Part No. *2448 783 Consists of:		Heat Pipe Flange, Lower 4 - 1947 429 Gasket, Intake Manifold
	1 - 2264 794 Gasket, Chain Case Cover		Heat Pipe Flange, Upper
	2 - 1859 429 Gasket, Cylinder Head		1 - 1737 770 Gasket, Oil Pan
	 2 - 2463 168 Gasket, Cylinder Head 2 - 2463 168 Gasket, Cylinder Head 		1 - 618 622 Gasket, Oil Pressure Relief Valve Cap
	Cover (Pkg. Cont'd)		1 - 1737 705 Gasket, Water Pump Body 2 - 1737 761 Gasket, Water Pump to Cylinder Block
			Drinted in 115A

★ Indicates use as required.

⊟ Indicates parts not listed in any previous parts book.

Jan. 3, 1964 Supersedes Sept. 4, 1962.

Printed in U.S.A.
Prices and specifications subject to change without notice.

* Indicates change or addition.

CODE	PART NAME AND PART NUMBER	CODE	PART NAME AND PART NUMBER
9-10-2	OIL SEAL PACKAGE,	9-39-1	Cont'd
	CRANKSHAFT BEARING NO. 5 CAP Part No. 1326 091		2 Gasket, Exhaust Pipe Flange
	Consists of:		2 Gasket, Intake Manifold
	1 Oil Seal, Left 1 Oil Seal, Right		1 Gasket, Intake Manifold- Front
9-11-1	OIL SEAL PACKAGE,		1 Gasket, Intake Manifold- Rear
	CRANKSHAFT REAR BEARING Part No. 1326 093		GASKET PACKAGE, VALVE
	Consists of:		GRIND Part No. 1879 70
	2 Oil Seal, Bearing 1 Oil Seal, Bearing Cap,		Consists of: 2 - 1851 579 Gasket, Cylinder Head
	Right		2 Gasket, Cylinder Head
	1 Oil Seal, Bearing Cap, Left		Cover 2 - 1821 640 Gasket, Exhaust Pipe
	OIL SEAL PACKAGE, CRANKSHAFT REAR		Flange
	BEARING Part No. 2084 411		2 - 1855 029 Gasket, Exhaust Pipe Flange
	Consists of:		1 - 1737 709 Gasket, Intake Manifold
	1 Gasket, Cap, Right 1 Gasket, Cap, Left 2 Oil Seal		2 - 1737 761 Gasket, Water Pump to Cylinder Block
			GASKET PACKAGE, VALVE
	OIL SEAL PACKAGE, CRANKSHAFT REAR		GRIND Part No. 1879 704 Consists of:
	BEARING Part No. 2240 650		2 - 1851 579 Gasket, Cylinder Head
	Consists of: 2 Oil Seal, Bearing		2 Gasket, Cylinder Head Cover
	1 Oil Seal, Bearing, Upper		2 - 1821 640 Gasket, Exhaust Pipe
	2 Seal, Bearing Retainer, Upper		Flange 2 - 1855 029 Gasket, Exhaust Pipe
	2 Seal, Bearing Retainer, Lower		Flange 2 - 1851 664 Gasket, Intake Manifold
	OIL RETAINER and SEAL		2 - 1737 761 Gasket, Water Pump to Cylinder Block
	PACKAGE, CRANKSHAFT BEARING Part No. 2240 651		GASKET PACKAGE, VALVE
	Consists of:		GRIND Part No. 2421 365
	1 Retainer, Bearing Oil Seal Upper		Consists of: 2 - 1859 429 Gasket, Cylinder Head
	1 Seal, Bearing Oil, Upper		2 Gasket, Cylinder Head Cover
	OIL SEAL PACKAGE, CRANKSHAFT REAR		2 - 2401 577 Gasket, Exhaust Pipe Flange
	BEARING Part No. 2275 365 Consists of:		2 - 2402 380 Gasket, Intake Manifold- Center
	2 Oil Seal, Rear Bearing 2 Oil Seal, Rear Bearing		2 Gasket, Intake Manifold- End
	Retainer		2 - 1737 761 Gasket, Water Pump Housing to Cylinder Block
-39-1	GASKET PACKAGE, VALVE GRIND Part No. 2196 046	}	GASKET PACKAGE, VALVE
	Consists of:		GRIND Part No. 2421 397
	 1 - 1947 578 Gasket, Cylinder Head 1 - 2121 244 Gasket, Cylinder Head 		Consists of: 2 - 1859 429 Gasket, Cylinder Head
	Cover		2 Gasket, Cylinder Head
	1 - 2073 792 Gasket, Exhaust Pipe Flange		Cover 2 - 683 051 Gasket, Exhaust Pipe
	GASKET PACKAGE, VALVE		Flange 2 Gasket, Exhaust Pipe
	GRIND Part No. 2196 086 Consists of:		Flange
	2 Gasket, Cylinder Head	}	1 - 1851 664 Gasket, Intake Manifold 2 - 1737 761 Gasket, Water Pump to
	2 - 2128 407 Gasket, Cylinder Head Cover		Cylinder Block
	(Pkg, Cont'd)	l	

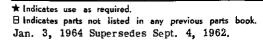


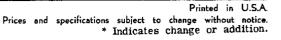
[∃] Indicates parts not listed in any previous parts book.

* Indicates change or addition.

Printed in U.S.A. Prices and specifications subject to change without notice Jan. 3, 1964 Supersedes Sept. 4, 1962.

CODE	PART NAME AND PART NUMBER	CODE	PART NAME AND PART NUMBER
			G- W
9-39-1	GASKET PACKAGE, VALVE GRIND Part No. *2448 714	9-39-1	Cont'd 2 - 683 051 Gasket, Exhaust Pipe
	Consists of: 1 - 1947 578 Gasket, Cylinder Head		Flange 2 Gasket, Exhaust Pipe
	1 - 2406 625 Gasket, Cylinder Head Cover		Flange 1 - 1851 664 Gasket, Intake Manifold
	1 - 1947 671 Gasket, Cylinder Water Outlet Elbow		4 - 1947 428 Gasket, Intake Manifold Heat Pipe Flange, Lower 4 - 1947 429 Gasket, Intake Manifold
	1 - 2073 792 Gasket, Exhaust Pipe Flange		Heat Pipe Flange, Upper 2 - 1737 761 Gasket, Water Pump to
	1 - 1947 762 Gasket, Intake and Exhaust Manifold		Cylinder Block
	1 - 2268 264 Gasket, Intake to Exhaust Manifold		GASKET PACKAGE, VALVE GRIND Part No.*2448 780
	CASET DACEACE VATVE		Consists of:
	GASKET PACKAGE, VALVE GRIND Part No. *2448 716		2 - 1851 579 Gasket, Cylinder Head
	Consists of: 1 - 2128 279 Gasket, Cylinder Head		2 - 2463 168 Gasket, Cylinder Head Cover
	1 - 2406 625 Gasket, Cylinder Head Cover	:	2 - 1821 640 Gasket, Exhaust Pipe Flange
	1 - 1947 671 Gasket, Cylinder Water Outlet Elbow		2 - 1855 029 Gasket, Exhaust Pipe Flange
	1 - 2073 792 Gasket, Exhaust Pipe Flange		1 - 1851 664 Gasket, Intake Manifold 2 - 1737 761 Gasket, Water Pump to
	1 - 1947 762 Gasket, Intake and Exhaust Manifold	9-41-1	Cylinder Block SILENCER PACKAGE, TAPPET CHAMBER Part No. 1879 747
	 1 - 2268 264 Gasket, Intake to Exhaust Manifold 		Consists of: 1 Silencer, Front
	GARKET PACKAGE, VALVE	į	1 Silencer, Rear
	GRIND Part No. *2448 778	1	
	Consists of: 2 - 1851 579 Gasket, Cylinder Head	9-50-1	GASKET SET, MANIFOLD Part No. 2084 416
	2 - 2463 168 Gasket, Cylinder Head		Consists of:
•	2 - 1821 640 Gasket, Exhaust Pipe Flange		1 Gasket, Intake and Exhaust Manifold
	2 - 1855 029 Gasket, Exhaust Pipe Flange]	1 Gasket, Intake to Exhaust Manifold
	1 - 1737 709 Gasket, Intake Manifold		O LOVERN COM
	2 - 1737 761 Gasket, Water Pump to		GASKET SET, MANIFOLD Part No. 2525 09
	GASKET PACKAGE, VALVE		Consists of:
	GRIND Part No. *2448 784	İ	2 Gasket, Intake Manifold
	Consists of:		1 Gasket, Intake Manifold,
	2 - 1859 429 Gasket, Cylinder Head		Front
	2 - 2463 168 Gasket, Cylinder Head Cover	!	1 Gasket, Intake Manifold, Rear
	2 - 2401 577 Gasket, Exhaust Pipe Flange		GASKET PACKAGE,
	2 - 2402 380 Gasket, Intake Manifold Center		EXHAUST MANIFOLD . Part No. *2448 79 Consists of:
	2 - 2402 379 Gasket, Intake Manifold- End		2 Gasket, Exhaust Manifold, Center
	2 - 1737 761 Gasket, Water Pump Housing to Cylinder Block		4 Gasket, Exhaust Manifold, End
	GASKET PACKAGE, VALVE		GASKET PACKAGE,
	GRIND Part No. *2448 782 Consists of:		INTAKE MANIFOLD Part No. 2421 36
	2 - 1859 429 Gasket, Cylinder Head		Consists of: 2 - 2402 380 Gasket, Intake Manifold-
	2 - 2463 168 Gasket, Cylinder Head Cover		Center 2 Gasket, Intake Manifold-
	(Pkg. Cont'd)		End







CODE	PART NAME AND PART NUMBER	CODE	PART NAME AND PART NUMBER
-58-1	HEAT CONTROL	10-07-3	SHAFT and ROTOR
	PACKAGE, MANIFOLD. Part No. 2084 797	1	PACKAGE, OIL PUMP
	Consists of:	}	DRIVE Part No. 2084 41
	1 - 1736 012 Bolt, Valve Clamp		Consists of:
	2 Bushing	ŀ	1 Rotor, Outer 1 Shaft, Drive
	1 - 2121 430 Counterweight 1 - 1409 594 Lock, Counterweight		i Share, Drive
	1 - 120 614 Nut, Valve Clamp		SHAFT and ROTOR
	1 Plate		PACKAGE, OIL PUMP
	2 - 148 148 Retainer, Shaft		DRIVE Part No. 2084 35
	1 Shaft		Consists of:
	1 - 1558 897 Spring, Valve		1 Rotor, Outer
	1 - 2121 455 Stop		1 Shaft, Drive
	1 - 2121 554 Thermostat	10-24-1	GASKET PACKAGE,
	HEAT CONTROL	10-21-1	OIL PAN Part No. 2240 64'
	PACKAGE, MANIFOLD. Part No. 2084 794	1	Consists of:
	Consists of:		1 Gasket, Oil Pan, Right
	1 - 1736 012 Bolt, Shield Clamp	1	1 Gasket, Oil Pan, Left
	2 Bushing		1 Gasket, Oil Pan, Front
	1 - 1409 594 Lock, Shield		1 Gasket, Oil Pan, Rear
	1 - 120 614 Nut, Shield Clamp Bolt 1 Plate	}	GASKET PACKAGE,
	2 - 148 148 Retainer, Shaft	}	OIL PAN Part No. 1879 52
	1 Shaft	1	Consists of:
	1 - 1670 515 Shield, Thermostat	ł	2 Gasket, Oil Pan, Side
	1 - 1558 897 Spring, Valve		2 Gasket, Oil Pan, End
	1 - 683 057 Stop		
	1 - 960 003 Thermostat	10-26-8	CARTRIDGE, OIL
	THE ATT CONTROL		FILTER Part No. 2129 023
	HEAT CONTROL PACKAGE, MANIFOLD Part No. 2240 684		Consists of:
	Consists of:		1 Cartridge, Oil Filter 5 Gasket
	1 - 862 830 Bolt, Shield Clamp		v = cabise
	2 Bushing	11-02-1	CLAMP PACKAGE,
	1 - 1409 594 Lock, Shield		EXHAUST to EXTENSION Part No. 1603 36
	1 - 120 614 Nut, Shield Clamp Bolt		Consists of:
	1 Plate		2 - 120 214 Lockwasher
	2 - 148 148 Retainer, Shaft 1 Shaft	ļ	2 - 120 376 Nut 1 Saddle
	1 - 1670 515 Shield, Thermostat	{	1 U-Bolt
	1 - 1558 897 Spring, Valve		• • • • • • • • • • • • • • • • • • • •
	1 - 683 057 Stop		CLAMP PACKAGE,
	1 - 960 003 Thermostat		TAIL PIPE FRONT
			SUPPORT, MUFFLER to
	HEAT CONTROL		EXHAUST PIPE,
	PACKAGE, MANIFOLD. Part No. 2279 887 Consists of:		MUFFLER to EXHAUST EXTENSION Part No. 1843 00
	1 - 862 830 Bolt, Shield Clamp		Consists of:
	2 Bushing	ļ	2 - 120 214 Lockwasher
	2 Bushing]	2 - 120 376 Nut
	1 - 1409 594 Lock, Shield		1 Saddle
	1 - 120 614 Nut, Shield Clamp Bolt	[1 U-Bolt
	1 Plate		
	2 - 148 148 Retainer, Shaft		CLAMP PACKAGE, TAIL
	1 Shaft		PIPE FRONT SUPPORT, MUFFLER to EXHAUST
	1 - 1944 616 Shield, Thermostat 1 - 1558 897 Spring, Valve		PIPE Part No. 1843 00
	1 - 683 057 Stop		Consists of:
	1 - 2128 933 Thermostat		2 - 120 214 Lockwasher
-07-2	GASKET and SEAL		2 - 120 376 Nut
	PACKAGE, OIL PUMP . Part No. 2084 355		1 Saddle
	Consists of:		1 U-Bolt
	3 Gasket 1 Seal		
	Deal	I	



[★] Indicates use as required.

[∃] Indicates parts not listed in any previous parts book.

* Indicates change or addition.

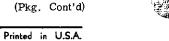
CODE PART NAME AND PART NUMBER


CODE

PART NAME AND PART NUMBER

11-02-1	Cont'd CLAMP PACKAGE, EXHAUST PIPE BRACE, MUFFLER to EXHAUST PIPE Part No. 1843 010 Consists of: 2 - 120 214 Lockwasher 2 - 120 368 Nut 1 Saddle 1 U-Bolt	14-30-4
	CLAMP PACKAGE, MUFFLER to EXHAUST EXTENSION, FRONT MUFFLER SUPPORT, INTERMEDIATE to EXHAUST PIPE Part No.*1603 365 Consists of: 2 - 120 214 Lockwasher 2 - 120 376 Nut 1 Saddle 1 U-Bolt	
	2 - 120 387 Washer, Plain CLAMP PACKAGE, TAIL PIPE REAR SUPPORT . Part No. 2240 308 Consists of: 1 - 181 614 Bolt 1 Clamp 1 - 120 214 Lockwasher 1 - 120 368 Nut 1 - 120 387 Plainwasher	
	CLAMP PACKAGE, TAIL PIPE REAR SUPPORT . Part No. 2240 311 Consists of: 1 - 181 614 Bolt 1 Clamp 1 - 120 214 Lockwasher 1 - 120 368 Nut 1 - 120 387 Plainwasher	
	CLAMP PACKAGE, TAIL PIPE REAR SUPPORT . Part No. 2240 312 Consists of: 1 - 181 614 Bolt 1 Clamp 1 - 120 214 Lockwasher 1 - 120 368 Nut 1 - 120 387 Plainwasher	
13-72-4	CLAMP PACKAGE, TAIL PIPE REAR SUPPORT. Part No. 2279 897 Consists of: 1 - 181 614 Bolt 1 Clamp 1 - 120 214 Lockwasher 1 - 120 368 Nut 1 - 120 387 Plainwasher BAR and BASE PACKAGE,	
20 18-1	BUMPER JACK Part No. 2275 450 Consists of: 1 Bar 1 Base	

		PACKA RETOR		' Part No. 2299 186
Co	nsi	sts of:		
1	-			Gasket, Air Horn
1	-			Gasket, Flange
1	-			Gasket, Pump Jet Housing
2	-			Gasket, Primary Vent Cluster
				Gasket, Secondary Vent Cluster
2	-			Jet, Primary Metering Rod Needle, w/Seat, Float
2	-			Needle, w/Seat, Float
1	-			Plunger, w/Rod, Pump Rod, Step-Up
2	-			Rod, Step-Up
2	~			Spring, Vacuum Piston
REPA	ıR	PACK	AGE	,
CAF	เยน	RETO	R.	Part No. *2299 233
Co	nsi	sts of:		
1	-			Gasket, Air Horn
1	-			Gasket, Flange
1	-			Gasket, Pump Jet Housing Gasket, Primary Vent
				Cluster
				Gasket, Secondary Vent Cluster
2	-			Jet, Primary Metering
2	-			Needle, w/Seat, Float Plunger, w/Rod, Pump
2	-			Plunger, W/Rod, Pump
2	-			Spring, Vacuum Piston
CAF	RBU	PACKARETOI	R.	Part No. 2299 207
				Gasket, Body
1	-			Gasket, Body Flange
1	-			Gasket, Flange
1	-			Gasket, Step-Up Piston
1	-			Jet, Main Metering
1	-			Needle, w/Seat, Float
1	-			Plunger, w/Rod
1	-			Plunger, w/Rod Spring, Step-Up Piston
T	-			lube, wan vent
1	-			Tube, w/Plug, Idle Orifice
		PACK		
			н.	Part No. 2299 211
		sts of:		C1-4 D-2
1	-			Gasket, Body
1 1	-			Gasket, Body Flange
1 1 1	-			Gasket, Body Flange Gasket, Flange
1 1 1 1	-			Gasket, Body Flange Gasket, Flange Gasket, Step-Up Piston
1 1 1 1				Gasket, Body Flange Gasket, Flange Gasket, Step-Up Piston Jet, Main Metering
1 1 1 1 1				Gasket, Body Flange Gasket, Flange Gasket, Step-Up Piston Jet, Main Metering Needle, w/Seat, Float
1 1 1 1 1				Gasket, Body Flange Gasket, Flange Gasket, Step-Up Piston Jet, Main Metering Needle, w/Seat, Float Plunger, w/Rod, Pump
1 1 1 1 1				Gasket, Body Flange Gasket, Flange Gasket, Step-Up Piston Jet, Main Metering Needle, w/Seat, Float Plunger, w/Rod, Pump Spring, Step-Up Piston
1 1 1 1 1 1 1 1				Gasket, Body Flange Gasket, Flange Gasket, Step-Up Piston Jet, Main Metering Needle, w/Seat, Float Plunger, w/Rod, Pump Spring, Step-Up Piston Tube, Main Vent Tube, w/Plug, Idle Orifice
1 1 1 1 1 1 1 1			AGE	Gasket, Body Flange Gasket, Flange Gasket, Step-Up Piston Jet, Main Metering Needle, w/Seat, Float Plunger, w/Rod, Pump Spring, Step-Up Piston Tube, Main Vent Tube, w/Plug, Idle Orifice
1 1 1 1 1 1 1 1 1 REPA	- - - - - - AIR RBU	PACK	AGE	Gasket, Body Flange Gasket, Flange Gasket, Step-Up Piston Jet, Main Metering Needle, w/Seat, Float Plunger, w/Rod, Pump Spring, Step-Up Piston Tube, Main Vent Tube, w/Plug, Idle Orifice
1 1 1 1 1 1 1 1 1 REPA CAF	- - - - - AIR RBU	PACK (RETO) sts of:	AGE	Gasket, Body Flange Gasket, Flange Gasket, Step-Up Piston Jet, Main Metering Needle, w/Seat, Float Plunger, w/Rod, Pump Spring, Step-Up Piston Tube, Main Vent Tube, w/Plug, Idle Orifice L Part No. 2299 219
1 1 1 1 1 1 1 1 1 REPA CAF	AIR RBU	PACK RETOI sts of:	AGE	Gasket, Body Flange Gasket, Flange Gasket, Step-Up Piston Jet, Main Metering Needle, w/Seat, Float Plunger, w/Rod, Pump Spring, Step-Up Piston Tube, Main Vent Tube, w/Plug, Idle Orifice L Part No. 2299 219 Gasket, Body
1 1 1 1 1 1 1 1 REPA CAF	- - - - - - AIR RBU	PACK (RETO) sts of:	AGE	Gasket, Body Flange Gasket, Flange Gasket, Step-Up Piston Jet, Main Metering Needle, w/Seat, Float Plunger, w/Rod, Pump Spring, Step-Up Piston Tube, Main Vent Tube, w/Plug, Idle Orifice L Part No. 2299 219





Page PK-31.

CODE	PART NAME AND PART NUMBER	CODE	PART NAME AND PART NUMBER
14-30-4	Cont'd	14-30-4	Cont'd
	1 Gasket, Step-Up Piston		1 Gasket, Pump Discharge
	1 Gasket, Venturi Cover		Nozzle
	1 Gasket, Venturi Housing		1 Needle, w/Seat, Float
	1 Jet, Main Metering		2 Jet, Main Metering
	1 Needle, w/Seat, Float		1 Jet, Power By-Pass
	1 Plunger, w/Rod, Pump		1 Plunger, w/Rod, Pump
	1 Spring, Step-Up Piston		1 Spring, Pump
	REPAIR PACKAGE,		REPAIR PACKAGE,
	CARBURETOR Part No. 2299 226		CARBURFTOR Part No. 2299 2
	Consists of:		Consists of:
	1 Gasket, Body		1 Gasket, Air Horn
	1 Gasket, Body Flange		1 Gasket, Flange
	1 Gasket, Flange		1 Gasket, Main Body
	1 Gasket, Venturi Cover		1 Gasket, Power By-Pass J
	1 Gasket, Venturi Housing		1 Gasket, Venturi Cluster
	1 Gasket, Step-Up Piston		1 Needle, w/Seat, Float
	2 Jet, Main Metering		2 Jet, Main Metering
	1 Needle, w/Seat, Float		1 Jet, Power By-Pass
	1 Plunger, w/Rod, Pump		1 Plunger, w/Rod, Pump
	1 Spring, Step-Up Piston		DED AD DACWACE
	REPAIR PACKAGE,		REPAIR PACKAGE,
	CARBURETOR Part No. 2299 233		CARBURETOR Part No. 2299 2
	Consists of:		Consists of:
	1 Gasket, Air Horn		1 Gasket, Body
	1 Gasket, Flange		1 Gasket, Body Flange 1 Gasket, Flange
	1 Gasket, Pump Jet Housing		1 Gasket, Step-Up Piston
	2 Gasket, Primary Venturi		1 Gasket, Venturi Cover
	Cluster		1 Gasket, Venturi Housing
	2 Gasket, Secondary Venturi		2 Jet, Main Metering
	Cluster		1 Needle, w/Seat, Float
	2 Jet, Metering Rod		1 Plunger, w/Rod, Pump
	2 Needle, w/Seat, Float		1 Spring, Step-Up Piston
	1 Plunger, w/Rod, Pump		
	2 Rod, Step-Up		REPAIR PACKAGE,
	2 Spring, Vacuum Piston		CARBURETOR Part No. 2299 20
			Consists of:
	REPAIR PACKAGE,		1 Gasket, Air Horn
	CARBURETOR Part No. 2299 235		1 Gasket, Body
	Consists of:		1 Gasket, Flange
	1 Gasket, Air Horn		1 Gasket, Power By-Pass J
	1 Gasket, Flange		1 Gasket, Pump Discharge
	1 Gasket, Pump Jet Housing		Nozzle
	2 Gasket, Primary Venturi		2 Jet, Main Metering
	Cluster		1 Jet, Power By-Pass
	2 Gasket, Secondary Venturi		1 Plunger, w/Rod, Pump
	Cluster 2 Jet, Primary Metering Rod		1 Needle, w/Seat, Float
	T Wheat		1 Spring, Pump
	- Di m-/Pod Dumn		DEDATE DACTACE
	7 1 Ct TI-		REPAIR PACKAGE,
	a t Tonum Diston		CARBURETOR Part No. 2299 2 Consists of:
	2 Spring, Vacuum Piston		1 Gasket, Air Horn
	DEDATE DACKAGE		1 Gasket, Flange
	REPAIR PACKAGE, CARBURETOR Part No. 2299 255		1 Gasket, Main Metering Je
	Consists of:		1 Gasket, Power By-Pass J
	1 Gasket, Air Horn		1 Jet, Main Metering
	1 Gasket, Flange		1 Jet, Power By-Pass
	1 Gasket, Main Body		1 Needle, w/Seat, Float
	2 Gasket, Metering Jet Plug		1 Plunger, w/Rod, Pump
			ridiger, W/ROG, Pilmb
	Gasket, Power By-Pass Jet		
	1 Gasket, Power By-Pass Jet (Pkg. Cont'd)		1 Spring, Pump

Printed in U.S.A.

Prices and specifications subject to change without notice. Page PK-31 Jan. 3, 1964 Supersedes Sept. 4, 1962.

[★] Indicates use as required.

☐ Indicates parts not listed in any previous parts book.

* Indicates change or addition.

CODE	PART NAME AND PART NUMBER	CODE	PART NAME AND PART NUMBER
	•		
14-30-4	Cont'd	14-30-4	Cont'd
	REPAIR PACKAGE,		0-14 7
	CARBURETOR MINOR . Part No. 2299 083		1 Gasket, Flange
	Consists of:		1 Gasket, Step-Up Jet
	1 Gasket, Air Horn		1 Gasket, Step-Up Piston
	1 Gasket, Flange 1 Gasket, Main Body		1 Needle, w/Seat, Float 1 Plunger, w/Rod, Pump
	2 Gasket, Metering Jet		1 2 Frunger, w/Kou, Fump
	1 Gasket, Power By-Pass Jet		ZIP KIT, CARBURETOR, Part No. 2299 074
	1 Gasket, Pump Discharge	Ì	Consists of:
	Nozzle		1 Gasket, Body
	1 Needle, w/Seat, Float		1 Gasket, Body Flange
	1 Plunger, w/Rod, Pump		1 Gasket, Flange
			1 Gasket, Step-Up Piston
	REPAIR PACKAGE,		1 Gasket, Venturi Cover
	CARBURETOR MINOR . Part No. 2299 260		1 Gasket, Venturi Housing
	Consists of:		1 Needle, w/Seat, Float
	1 Gasket, Air Horn		1 Plunger, w/Rod, Pump
	1 Gasket, Flange		
	1 Gasket, Main Body		ZIP KIT, CARBURETOR. Part No. 2299 080
	1 Gasket, Power By-Pass Jet		Consists of:
	1 Gasket, Venturi Cluster		1 Gasket, Air Horn 1 Gasket, Flange
	1 Needle, w/Seat, Float 1 Plunger, w/Rod, Pump		1 Gasket, Pump Jet Housing
	1 Franger, w/ttou, Fullip	,	2 Gasket, Primary Venturi
	REPAIR PACKAGE,		Cluster
	CARBURETOR MINOR . Part No. 2299 280		2 Gasket, Secondary Venturi
	Consists of:	1	Cluster
	1 Gasket, Air Horn	1	2 Needle, w/Seat, Float
	1 Gasket, Flange	}	1 Plunger, w/Rod, Pump
	1 Gasket, Metering Jet		
	1 Gasket, Power By-Pass Jet		ZIP KIT, CARBURETOR, Part No. 2299 184
	1 Needle, w/Seat, Float		Consists of:
	1 Plunger, w/Rod, Pump		1 Gasket, Air Horn 1 Gasket, Flange
	REPAIR PACKAGE,		1 Gasket, Pump Jet Housing
	CARBURETOR Part No. 2299 181		2 Gasket, Primary Venturi
•	Consists of:		Cluster
	1 Gasket, Air Horn	1	2 Gasket, Secondary Venturi
	1 Gasket, Flange	Ì	Cluster
	1 Gasket, Pump Jet Housing		1 Needle, w/Seat, Float
	2 Gasket, Primary Vent		1 Plunger, w/Rod, Pump
	Cluster		ZIP KIT, CARBURETOR, Part No. 2299 220
	2 Gasket, Secondary Vent Cluster		Consists of:
	2 Jet, Metering Rod]	1 Gasket, Body
	2 Needle, w/Seat, Float		1 Gasket, Body Flange
	1 Plunger, w/Rod, Pump]	1 Gasket, Flange
	2 Rod, Step-Up		1 Gasket, Step-Up Piston
	2 Spring, Vacuum Piston		1 Gasket, Venturi Cover
		<u> </u>	1 Gasket, Venturi Housing
	ZIP KIT, CARBURETOR . Part No. 2299 072		1 Needle, w/Seat, Float
	Consists of:		1 Plunger, w/Rod, Pump
	1 Gasket, Body	14 00 7	ር ለፍሄድጥ ከለርሄለርቹ
	1 Gasket, Body Flange	14-30-7	GASKET PACKAGE, CARBURETOR Part No. 1826 511
	1 Gasket, Flange 1 Gasket, Step-Up Jet		Consists of:
	1 Gasket, Step-Up Piston		1 Gasket, Body
	1 Needle, w/Seat, Float	1	1 Gasket, Body Flange
	1 Plunger, w/Rod, Pump		1 Gasket, Flange
	•		2 Gasket, Main Metering Jet
	ZIP KIT, CARBURETOR . Part No. 2299 073		1 Gasket, Float Needle Seat
	Consists of:		1 Gasket, Step-Up Piston
	1 Gasket, Body		1 Gasket, Venturi Cover 1 Gasket, Venturi Housing
	1 Gasket, Body Flange		1 Gasket, venturi Housing
	(Pkg. Cont'd)		

CODE	PART NAME AND PART NUMBER	CODE	PART NAME AND PART NUMBER
4-30-7	Cont'd	14-30-7	Cont'd
	GASKET PACKAGE, CARBURETOR Part No. 2299 037		1 Gasket, Pump Jet Housing
	Consists of:		2 Gasket, Primary Venturi Cluster
	1 Gasket, Economizer Body		2 Gasket, Secondary Venturi
	1 Gasket, Flange	ļ	Cluster
	1 Gasket, Float Bowl		
	I Gasket, Fuel Inlet Seal I Valve, Mechanical Vent	16-03-1	JOINT PACKAGE,
	1 vaive, Mechanical vent	1	UNIVERSAL BALL and
	GASKET PACKAGE,		PIN TYPE Part No. 2298 940 Consists of:
	CARBURETOR Part No. 2299 227		2 - 1739 927 Ball and Roller
	Consists of:		2 - 629 768 Button, Centering
	1 Gasket, Body		1 - 870 539 Clamp, Large
	1 Gasket, Body Flange 1 Gasket, Flange		1 - 870 540 Clamp, Small
	1 Gasket, Step-Up Piston	ì	1 Cover, Dust 1 - 2266 923 Cover, Grease
	1 Gasket, Venturi Cover	ſ	1 - 2200 925 Cover, Grease 1 - 1616 185 Gasket
	1 Gasket, Venturi Housing	1	1 - 579 445 Pin, Centering
	CAUZED DACIZAÇÃ	1	2 - 605 004 Washer, Thrust
	GASKET PACKAGE, CARBURETOR Part No. 2299 259		
	Consists of:		JOINT PACKAGE,
	1 Gasket, Air Horn		UNIVERSAL BALL and PIN TYPE Part No. 2298 941
	1 Gasket, Flange		Consists of:
	1 Gasket, Main Body	ŀ	2 - 1739 927 Ball and Roller
	1 Gasket, Power By-Pass Jet	}	2 - 1739 924 Button, Centering
	1 Gasket, Venturi Cluster	į	1 - 1532 943 Clamp, Large
	GASKET PACKAGE,	}	1 - 870 540 Clamp, Small 1 - 1635 092 Cover, Grease
	CARBURETOR Part No. 2299 279		1 Cover, Orease
	Consists of:	İ	1 - 2266 922 Cover, Grease
	1 Gasket, Air Horn		1 - 1739 923 Pin, Centering
	1 Gasket, Flange 1 Gasket, Metering Jet Plug		1 Gasket
	1 Gasket, Power By-Pass Jet		2 - 605 004 Washer, Thrust
	CACVET DACVACE		JOINT PACKAGE,
	GASKET PACKAGE, CARBURETOR Part No. 2240 470	1	UNIVERSAL CROSS and ROLLER Part No. 1752 624
	Consists of:		Consists of:
	1 Gasket, Body		1 Cross
	1 Gasket, Body Flange	1	4 - 858 006 Retainer, Roller
	1 Gasket, Flange		4 - 1739 913 Roller and Bushing
	1 Gasket, Float Needle, w/Seat	16-07-4	DUST COVER PACKAGE,
	1 Gasket, Step-Up Jet	10-01-4	UNIVERSAL JOINT Part No. 1603 397
	1 Gasket, Step-Up Piston		Consists of:
			1 - 870 539 Clamp, Large
	GASKET PACKAGE,		1 - 870 540 Clamp, Small
	CARBURETOR Part No. 2240 472 Consists of:		1 Cover
	1 Gasket, Body	1	DUST COVER PACKAGE,
	1 Gasket, Body Flange		UNIVERSAL JOINT Part No. 2275 514
	1 Gasket, Flange		Consists of:
	1 Gasket, Float Needle,		1 - 870 540 Clamp, Small
	w/Seat 1 Gasket, Step-Up Jet		1 - 1532 943 Clamp, Large
	1 Gasket, Step-Up Piston		1 Cover
		16-20-1	FLANGE PACKAGE,
	GASKET PACKAGE,		AXLE DRIVE Part No. 2240 612
	CARBURETOR Part No. 2299 182		Consists of:
	Consists of:		2 - 1828 824 Clamp, Bushing
	1 Gasket, Air Horn		1 Flange
	1 Gasket, Flange (Pkg. Cont'd)	1	4 - 120 380 Washer 4 - 952 538 Screw



B Indicates parts not listed in any previous parts book.

* Indicates change or addition.

Printed in U.S.A.

Prices and specifications subject to change without notice.

Jan. 3, 1964 Supersedes Sept. 4, 1962.

CODE	PART NAME AND PART NUMBER	CODE	PART NAME AND PART NUMBER
6-20-1	Cont'd FLANGE PACKAGE, AXLE DRIVE Part No. 2240 614 Consists of: 2 - 1828 824 Clamp, Bushing 1 Flange 4 - 120 380 Washer 4 - 952 538 Screw	17-23-3	ABSORBER and BUSHING PACKAGE, FRONT SHOCK Part No. 2298 803 Consists of: 1 Absorber 1 - 2206 923 Bushing, Upper Mounting 1 Insert, Lower Bushing 1 Sleeve, Lower Bushing 2 - 2206 925 Washer, Upper Mounting
17-12-3	BOOSTER PACKAGE, SPRING No. 2 Leaf Part No. *2403 790 Consists of: 2 - 1944 361 Bolt, Spring Center 2 - 2122 359 Interliner, Spring Leaf 2 - 2123 785 Interliner, Spring Leaf 2 Leaf, Spring 2 Nut, Spring Center Bolt		Bushing ABSORBER and BUSHING PACKAGE, FRONT SHOCK Part No. 2298 804 Consists of: 1 Absorber 1 - 2206 923 Bushing
17-16-1	SHACKLE and BUSHING PACKAGE, REAR SPRING Part No. 1450 087 Consists of: 4 - 1400 269 Bushing 1 Plate 2 - 271 506 Nut, Bolt 1 Shackle, w/Bolt		1 Insert, Lower Bushing 1 Sleeve, Lower Bushing 2 - 2206 925 Washer, Upper Mounting Bushing ABSORBER and BUSHING PACKAGE, FRONT SHOCK Part No. 2298 805
	SHACKLE and BUSHING PACKAGE, REAR SPRING Part No. 1450 961 Consists of: 4 - 1400 269 Bushing 1 Plate 2 - 271 506 Nut, Bolt 1 Shackle, w/Bolt		Consists of: 1 Absorber 1 - 2206 923 Bushing, Upper Mounting 1 Insert, Lower Bushing 1 Sleeve, Lower Bushing 2 - 2206 925 Washer, Upper Mounting Bushing
	SHACKLE and BUSHING PACKAGE, REAR SPRING Part No. 2084 236 Consists of: 4 - 1400 269 Bushing 1 Plate 2 - 271 506 Nut, Bolt 1 Shackle, w/Bolt		ABSORBER and BUSHING PACKAGE, FRONT SHOCK Part No. 2298 807 Consists of: 1 Absorber 1 - 2206 923 Bushing, Upper Mounting 1 Insert, Lower Bushing 1 Sleeve, Lower Bushing 2 - 2206 925 Washer, Upper Mounting Bushing
	SHACKLE and BUSHING PACKAGE, REAR SPRING Part No. 2196 010 Consists of: 4 - 1940 725 Bushing 2 - 120 369 Nut, Bolt 1 Plate, Outer 1 Shackle, w/Bolt		ABSORBER and BUSHING PACKAGE, FRONT SHOCK Part No. 2275 883 Consists of: 1 Absorber 1 - 2206 923 Bushing, Upper 1 Insert, Lower Bushing 1 Sleeve, Lower Bushing
	SHACKLE and BUSHING PACKAGE, REAR SPRING Part No. 2275 543 Consists of: 4 - 1400 269 Bushing 2 - 271 506 Nut, Bolt 1 Plate, Outer 1 Insert, Bushing 1 Shackle, w/Bolt		ABSORBER and BUSHING PACKAGE, FRONT SHOCK Part No.*2448 337 Consists of: 1 Absorber and Lower Bushing 1 - 2206 923 Bushing, Upper

Jan. 3, 1964 Supersedes Sept. 4, 1962.

CODE	PART NAME AND PART NUMBER	CODE	PART NAME AND PART NUMBER
	G. W	19-01-3	OVERHALL DACKACE
-23-3	Cont'd ABSORBER and BUSHING PACKAGE, REAR	19-01-9	OVERHAUL PACKAGE, STEERING GEAR Part No. 2196 99 Consists of:
	SHOCK Part No. 2240 317 Consists of:		1 - 2123 169 Bearing, Shaft Housing, Lower
	1 Absorber 2 - 1319 902 Bushing		1 - 2123 170 Bearing, Shaft Housing, Upper 2 - 2201 624 Bushing, Jacket Column
	ABSORBER and BUSHING PACKAGE, REAR	 	Seal 2 - 640 086 Cage and Roller, Worm
	SHOCK		Thrust Bearing 1 - 2225 805 Cup, Worm Thrust Bearin Lower
	2 - 1319 902 Bushing		1 - 376 751 Cup, Worm Thrust Bearin Upper
	ABSORBER and BUSHING PACKAGE, REAR		1 - 1738 206 Gasket, Shaft Cover 1 - 2201 234 Seal, Column Jacket Oil
	SHOCK Part No. 2240 360 Consists of: 1 Absorber		1 - 1730 985 Seal, Shaft Oil 1 - 2200 730 Seal, Worm Shaft Oil 10 - 1123 313 Shim, Housing Cover
	2 - 1319 902 Bushing		OVERHAUL PACKAGE,
	ABSORBER and BUSHING PACKAGE, REAR SHOCK Part No. 2240 362		STEERING GEAR Part No. 2279 9 Consists of: 3 - 2126 890 Bearing, Shaft
	Consists of: 1 Absorber		2 - 2072 060 Bearing, Worm Thrust 2 - 2127 097 Cup, Worm Thrust Beari
	2 - 1319 902 Bushing		1 - 2127 108 Gasket, Shaft Cover 1 - 2266 738 Seal, Column Shaft
	ABSORBER and BUSHING PACKAGE, REAR SHOCK Part No.*2448 338		1 - 2127 154 Seal, Shaft Oil 1 - 2267 156 Seal, Worm Shaft 4 Washer, Shaft Adjusting
	Consists of: 1 Absorber and Upper	į	Screw
	Bushing 1 - 1319 902 Bushing, Lower		OVERHAUL PACKAGE, STEERING GEAR Part No. 2279 9 Consists of:
	ABSORBER and BUSHING PACKAGE, REAR		 2 - 2072 060 Bearing, Worm Thrust 2 - 2267 128 Bushing, Shaft
	SHOCK Part No. 2275 848 Consists of: 1 Absorber		 2 - 2127 097 Cup, Worm Thrust Bears 1 - 2127 108 Gasket, Shaft Cover 1 - 2266 738 Seal, Column Shaft
	1 - 1319 902 Bushing, Lower 1 - 2201 554 Bushing, Upper		 1 - 2127 154 Seal, Shaft Oil 1 - 2267 156 Seal, Worm Shaft
	ABSORBER and BUSHING PACKAGE, REAR	19-01-4	4 Washer, Shaft Adjusting Screw "O" RING and SEAL
	SHOCK Part No. 2275 849 Consists of:		PACKAGE, POWER STEERING GEAR Part No. 2448 :
	1 Absorber 1 - 1319 902 Bushing, Lower 1 - 2201 554 Bushing, Upper		Consists of: 1 - 1733 724 Gasket, Valve Housing P 1 - 1733 602 "O" Ring, Column Support
	ABSORBER and BUSHING		2 - 1733 562 "O" Ring, Cylinder Hea 1 - 1486 205 "O" Ring, Cylinder Hea
	PACKAGE, REAR SHOCK Part No. 2298 900		Ferrule 1 - 1823 150 "O" Ring, Housing
	Consists of: 1 Absorber 2 - 1319 902 Bushing		2 - 1556 385 "O" Ring, Housing Port 1 - 1536 268 "O" Ring, Pressure Control Valve
	ABSORBER and BUSHING PACKAGE, REAR		 1 - 1822 149 "O" Ring, Reaction, Lo 1 - 1733 615 "O" Ring, Shaft Cover
	SHOCK Part No. 2298 912 Consists of:		1 - 1733 612 "O" Ring, Valve Housin 1 - 1733 593 Seal, Reaction, Upper
	1 Absorber 2 - 1319 902 Bushing		1 - 1822 203 Seal, Shaft Adjusting S (Pkg. Co



Indicates use as required.

B Indicates parts not listed in any previous parts book.

* Indicates change or addition.

Printed in U.S.A.

Page PK-35

Prices and specifications subject to change without notice. Jan. 3, 1964 Supersedes Dec. 14, 1962.

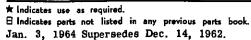
CODE	PARTNAME	AND PART	NUMBER
------	----------	----------	--------

CODE

PART NAME AND PART NUMBER

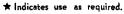
19-01-4	Cont'd	19-19-40	WASHER PACKAGE,
	1 Seal, Shaft Dust		STEERING GEAR SHAFT
	1 - 1730 985 Seal, Shaft Oil		ADJUSTING SCREW Part No. 2279 961
	1 - 1822 324 Seal, Worm Shaft Inner		Consists of:
			3 Washer
	"O" RING and SEAL		
	PACKAGE, POWER	19-27-31	IDLER ARM PACKAGE,
	STEERING GEAR Part No. 2448 310		STEERING LINKAGE,
	Consists of:]	RHD Part No. 2196 932
	1 - 1733 724 Gasket, Valve Housing Plug		Consists of: 1 Arm
	1 - 1733 602 "O" Ring, Column Support		1 - 2072 490 Bolt
	2 - 1733 562 "O" Ring, Cylinder Head 1 - 1486 205 "O" Ring, Cylinder Head		1 - 1734 327 Bushing
	Ferrule		1 Nut, Bolt
	1 - 1823 150 "O" Ring, Housing		1 Nut, End
	2 - 1556 385 "O" Ring, Housing Port		1 Pin, End Nut Cotter
	1 - 1536 268 "O" Ring Pressure Control		1 Seal, Arm End
	Valve		,
	1 - 1823 091 "O" Ring, Reaction, Lower	19-48-7	SMALL PARTS PACKAGE,
	1 - 1733 615 "O" Ring, Shaft Cover		GEARSHIFT CONTROL . Part No. 2421 770
	1 - 1733 612 "O" Ring, Valve Housing		Consists of:
	1 - 1733 593 Seal, Reaction, Upper		1 - 2208 159 Bushing, Torque Shaft
	1 - 1822 203 Seal, Shaft Adjusting Screw		Frame Bracket Grommet
	1 Seal, Shaft Dust		1 - 1676 200 Bushing, Torque Shaft
	1 - 1730 985 Seal, Shaft Oil		Lever 1 - 1676 200 Bushing, Transmission
	1 - 1822 324 Seal, Worm Shaft Inner		Gearshift Operating Lever
	"O" RING and SEAL		Grommet
	PACKAGE, POWER		1 - 1137 669 Clip, Control Rod
	STEERING GEAR Part No. 2448 311		1 - 6025 071 Clip, Control Rod
	Consists of:		1 - 2405 205 Clip, Control Rod Anti-
	1 - 1733 724 Gasket, Valve Housing Plug		Rattle
	1 - 1733 602 "O" Ring, Column Support		1 - 1137 669 Clip, Control Rod Swivel
	2 - 1733 562 "O" Ring, Cylinder Head		1 - 6025 071 Clip, Control Rod Swivel
	1 - 1486 205 "O" Ring, Cylinder Head		1 - 2405 205 Clip, Control Rod Swivel
	Ferrule		Anti-Rattle
,	1 - 1823 150 "O" Ring, Housing		1 - 2208 158 Grommet, Torque Shaft
	2 - 1556 385 "O" Ring, Housing Port		Frame Bracket 1 - 1941 699 Grommet, Torque Shaft
	1 - 1536 268 "O" Ring, Pressure		Lever
	Control Valve		1 - 1941 699 Grommet, Transmission
	1 - 1822 149 "O" Ring, Reaction, Lower 1 - 1733 615 "O" Ring, Shaft Cover		Gearshift Operating Lever
	1 - 1733 612 "O" Ring, Valve Housing		2 - 2208 172 Spacer, Torque Shaft
	1 - 1822 151 Seal, Reaction, Upper		2 - 631 217 Washer, Control Rod Plain
	1 - 1822 203 Seal, Shaft Adjusting Screw		2 - 631 217 Washer, Control Rod
	1 Seal, Shaft Dust		Swivel
	1 - 2126 956 Seal, Shaft Oil		2 - 6023 085 Washer, Torque Shaft Plain
	1 - 1822 324 Seal, Worm Sleeve		1 - 6023 086 Washer, Torque Shaft
19-02-4	HOUSING PACKAGE,		Spring
	POWER STEERING GEAR Part No. 2240 602		Chill DADES DAGEACE
	Consists of:		SMALL PARTS PACKAGE, GEARSHIFT CONTROL, Part No. 2421 771
	1 Housing		Consists of:
	1 - 1823 150 "O" Ring		1 - 2208 159 Bushing, Torque Shaft
10 15 20	1 - 1823 151 Spring, Valve Lever SPRING PACKAGE,		Frame Bracket Grommet
19-15-39	POWER STEERING GEAR		1 - 1676 200 Bushing, Torque Shaft
	BALL GUIDE Part No. 2084 215		Lever Grommet
	Consists of:		1 - 1137 669 Clip, Control Rod
	2 Plug		1 - 2405 205 Clip, Control Rod
	2 Spring		1 - 6025 071 Clip, Control Rod
19-19-1	SEAL PACKAGE, CROSS		1 - 1137 669 Clip, Control Rod Swivel
	SHAFT COVER Part No. 2279 986		1 - 6025 071 Clip, Control Rod Swivel
	Consists of:		1 - 2405 205 Clip, Control Rod Swivel
	1 - 1733 615 "O" Ring, Cover		Anti-Rattle
	1 - 1822 203 Seal, Shaft Adjusting Screw		(Pkg. Cont'd)
]	





CODE	PART NAME AND PART NUMBER	CODE	PART NAME AND PART NUMBER
10 40 7	C43-4	10-54-228	SLIPPER SPRING REPAIR
19-48-7	Cont'd 1 - 2208 158 Grommet, Torque Shaft	19-04-220	PACKAGE, POWER
	Frame Bracket		STEERING PUMP Part No. 2448 097
	1 - 1941 699 Grommet, Torque Shaft		Consists of:
	Lever		1 - 1852 920 Gasket, Oil Pressure
	2 - 2208 172 Spacer, Torque Shaft		Relief Valve 1 - 2120 017 Seal, Flow Control Valve
	2 - 631 217 Washer, Control Rod Plain 2 - 1533 190 Washer, Control Rod		Plug
	Swivel	•	1 - 2128 275 Seal, Front Insert
	2 - 6023 085 Washer, Torque Shaft Plain	ļ	1 - 1738 662 Seal, Oil Reservoir Mounting
	1 - 6023 086 Washer, Torque Shaft		1 Seal, Rotor Shaft Oil
	Spring	-	1 - 1738 678 Snap Ring, Flow Control
	SMALL PARTS PACKAGE,		Valve Bore
	GEARSHIFT CONTROL . Part No. 2421 772		8 Spring, Rotor Slipper
	Consists of:		SLIPPER SPRING REPAIR
	2 - 1676 200 Bushing, Transmission Gearshift Operating Lever		PACKAGE, POWER
	Grommet	-	STEERING PUMP Part No. 2448 098
	1 - 1137 669 Clip, Control Rod		Consists of:
	1 - 1137 669 Clip, Control Rod Swivel		1 - 1852 920 Gasket, Oil Pressure Relief Valve
	 1 - 2405 205 Clip, Control Rod 1 - 6025 071 Clip, Control Rod 		1 Plug, Flow Control Valve
	1 - 6025 071 Clip, Control Rod Swivel,		Bore
	Anti-Rattle		1 - 2120 017 Seal, Flow Control Valve
	1 - 6025 071 Clip, Control Rod Swivel		Plug 1 Seal, Front Insert
	2 - 1941 699 Grommet, Transmission Gearshift Operating Lever		1 - 1738 662 Seal, Oil Reservoir
	2 - 631 217 Washer, Control Rod Plain	}	Mounting
	2 - 631 217 Washer, Control Rod Swivel		1 Seal, Rotor Shaft Oil 1 - 1738 678 Snap Ring, Flow Control
19-54-2	DILLATE DA CIVA CD		1 - 1738 678 Snap Ring, Flow Control Valve Bore
19-04-2	PUMP PACKAGE, POWER STEERING Part No. 2196 082		8 Spring, Rotor Slipper
	Consists of:	1	
	1 Pump, Partial	19-57-1	SEAL PACKAGE, POWER STEERING GEAR VALVE Part No. 2279 985
	1 - 2120 019 Seal, Oil Reservoir		Consists of:
	Mounting 1 - 2120 018 Seal, Oil Reservoir Oil		1 - 1733 724 Gasket, Plug Valve Housing
		1	1 - 1823 150 "O" Ring, Housing
	PUMP PACKAGE,		2 - 1556 385 "O" Ring, Housing Port 1 - 1536 268 "O" Ring, Pressure
	POWER STEERING Part No. 2240 620 Consists of:		Control Valve Body
	1 Pump, Partial		1 - 1733 612 "O" Ring, Valve Housing
	1 - 1738 662 Seal, Oil Reservoir	Ì	1 - 1822 442 Spring
	Mounting	19-57-2	PISTON and SPRING
	1 - 1732 946 Seal, Oil Reservoir Oil	19-51-2	PACKAGE, POWER
19-54-55	SEAL PACKAGE,		STEERING GEAR
	POWER STEERING	-	PRESSURE CONTROL
	PUMP Part No. 2279 997	(VALVE Part No. 1879 509 Consists of:
	Consists of: 1 - 1732 946 Oil Seal, Oil Reservoir		1 Piston
	1 - 1738 662 Seal, Oil Reservoir	1	
	Mounting	21-01-3	SEAL and GASKET
	SEAL DACKACE		PACKAGE, STANDARD TRANSMISSION Part No. 2196 062
	SEAL PACKAGE, POWER STEERING		Consists of:
	PUMP Part No. 2279 998		1 - 1949 346 Gasket, Case Cover
	Consists of:	}	3 - 865 180 Gasket, Bearing Retainer
	1 - 2120 018 Oil Seal, Oil Reservoir		 1 - 1949 361 Gasket, Extension 2 - 1949 350 Seal, Lever Shaft
	1 - 2120 019 Seal, Oil Reservoir Mounting		1 - 1949 343 Seal, Drive Pinion Oil
	**************************************		1 - 1942 401 Seal, Main Shaft
		<u> </u>	





[☐] Indicates parts not listed in any previous parts book.

* Indicates change or addition.

CODE	PART NAME AND PART NUMBER	CODE PART NAME AND PART NUMBER	R
21-01-3	Cont'd SEAL and GASKET PACKAGE, STANDARD	21-01-3 Cont'd 1 - 1942 499 Ring, Reverse Serve Seal) Piston
	TRANSMISSION Part No. 2240 320 Consists of:	1 - 1823 940 Ring, Reverse Servo Plug Snap	Piston
	1 - 2124 466 Gasket, Case Cover 1 Seal, Output Shaft	1 - 1942 502 Ring, Reverse Serve Piston Spring Retain	
	1 - 2124 519 Gasket, Extension 2 - 2124 496 Gasket, Bearing Retainer	2 - 1636 470 Ring, Kickdown Serv Seal, Large	70 Pisto
	 1 - 2124 497 Gasket, Bearing Retainer 1 - 1949 933 Seal, Drive Pinion 	1 - 1627 287 Ring, Kickdown Serv Piston Seal, Small	
	SEAL and GASKET	1 - 1942 384 Seal, Front Oil Pum Housing	
	PACKAGE, STANDARD TRANSMISSION Part No. 2275 896	1 - 2125 187 Seal, Rear Clutch P Inner	
	Consists of: 1 - 1949 346 Gasket, Case Cover	1 - 2124 705 Seal, Torque Conver Impeller Hub	
	 2 - 865 180 Gasket, Bearing Retainer 1 - 865 181 Gasket, Bearing Retainer 	1 - 1942 396 Seal, Front Clutch F Inner	
	1 - 1949 361 Gasket, Extension 1 - 1949 343 Seal, Drive Pinion	2 - 1942 397 Seal, Clutch Piston, 1 - 2204 709 Seal, Front Oil Pum	
	1 - 1854 449 Seal, Output Shaft Oil SEAL and GASKET	Housing 1 - 1942 401 Seal, Output Shaft 1 - 2205 300 Seal, Throttle Lever	r Shaft
	PACKAGE, STANDARD TRANSMISSION Part No. 2275 893	1 - 2203 300 Seal, Infricte Level 1 - 1942 454 Washer, Output Shaf Thrust, .052"	
	Consists of: 1 - 2124 466 Gasket, Case Cover	1 - 1942 455 Washer, Output Shat Thrust, .068"	l t
	1 - 2124 519 Gasket, Extension 2 - 2124 496 Gasket, Bearing Retainer	1 - 1942 456 Washer, Output Shaf Thrust, .083"	it
	1 - 2124 497 Gasket, Bearing Retainer 1 - 1949 343 Seal, Drive Pinion	2 - 2204 369 Washer, Front Cluto Thrust	ch
	1 - 2205 080 Seal, Output Shaft Oil	2 - 2400 528 Washer, Sun Gear D Shell Thrust	riving
	SEAL and GASKET PACKAGE, STANDARD	2 - 2205 223 Washer, Sun Gear D Shell Thrust	_
•	TRANSMISSION Part No. 2084 243 Consists of:	1 - 2400 528 Washer, "O" Runni Clutch Race Thrust	. ng t
	 1 - 1921 475 Gasket, Bearing Retainer 1 - 1921 480 Gasket, Extension 1 - 1921 507 Gasket, Gearshift Housing 	SEAL and GASKET PACKAGE, AUTO TRANSMISSION Part No. *2	4 9 1 72:
	SEAL and GASKET PACKAGE, AUTO.	Consists of: 1 - 2400 064 Gasket, Extension	121 100
	TRANSMISSION Part No. *2421 737 Consists of:	1 - 2124 846 Gasket, Front Oil P Housing	ump
	1 - 2205 299 Gasket, Oil Pan 1 - 1942 390 Gasket, Reaction Shaft Support	1 - 2400 863 Gasket, Drain Plug 1 - 2205 207 Gasket, Parking Lox Cover	ck
	1 - 2205 322 Gasket, Extension 1 - 2400 863 Gasket, Drain Plug	1 - 2124 867 Gasket Oil Pan 1 - 1942 130 Ring, Servo Piston I	Rod
	1 - 2205 207 Gasket, Parking Lock Cover	Guide 1 - 2124 851 Ring, Servo Piston 9	
	1 - 2124 258 Plate, Sun Gear Shell Thrust	Small 2 - 1942 123 Ring, Servo Piston S	
	2 - 1942 109 Ring, Governor Support Seal	1 - 2124 255 Ring, Accumulator I Seal, Large	
	 3 - 1941 831 Ring, Input Shaft Seal 2 - 1942 389 Ring, Reaction Shaft 	1 - 2124 820 Seal, Front Clutch F Inner	iston
	Support Seal 1 - 6022 859 Ring, Output Shaft Snap	1 – 2124 821 Seal, Front Clutch F Outer	iston,
	1 - 1942 486 Ring, Kickdown Rod Guide 1 - 2124 255 Ring, Accumulator Piston	1 - 1942 021 Seal, Front Oil Pum Housing	
	Seal, Large (Pkg. Cont'd)	(Pkg.	Cont'd)

* Indicates use as required.

[□] Indicates parts not listed in any previous parts book.

CODE	PART NAME AND PART NUMBER	CODE PART NAME AND PART NUMBER
1-01-3	Cont'd	21-118-6 Cont'd
	2 - 1942 109 Seal, Governor Support	ROTOR PACKAGE,
	1 - 2205 080 Seal, Output Shaft	AUTO, TRANSMISSION
	1 - 1942 054 Seal, Rear Clutch Piston, Inner	FRONT OIL PUMP Part No. 2275 49 Consists of:
	1 - 2124 835 Seal, Rear Clutch Piston, Outer	1 Rotor, Front Oil Pump, Inner
	1 - 2205 300 Seal, Throttle Lever Shaft 1 - 1942 020 Seal, Torque Converter	1 Rotor, Front Oil Pump, Outer ROTOR PACKAGE,
	Impeller Hub 2 - 2124 813 Seal, Reaction Shaft	AUTO, TRANSMISSION
	Support	REAR OIL PUMP Part No. 2275 49
	2 - 1942 041 Snap Ring, Input Shaft	Consists of:
	1 - 6024 311 Snap Ring, Output Shaft	1 Rotor, Rear Oil Pump,
	1 - 6024 312 Snap Ring, Output Shaft	Outer
	1 - 6022 816 Snap Ring, Output Shaft	1 Rotor, Rear Oil Pump,
	1 - 1823 940 Snap Ring, Servo Piston Plug	Inner
	1 - 2400 843 Washer, Output Shaft	21-136-228 CAM and RETAINER
	Thrust	PACKAGE, AUTO. TRANSMISSION OVER-
	CEAL and CACKET	RUNNING CLUTCH Part No. 2279 96
	SEAL and GASKET PACKAGE, STANDARD	Consists of:
	TRANSMISSION Part No. 2448 370	1 Cam
	Consists of:	1 Retainer
	1 - 2408 100 Bearing, Thrust	5 - 138 212 Screw
	1 - 2408 098 Gasket, Bearing Retainer	5 - 1823 543 Washer
	1 - 2408 111 Gasket, Adapter to Case	04 400 A DEDAM DAGUAGE
	1 - 1921 507 Gasket, Gearshift Housing	21-138-2 REPAIR PACKAGE, AUTO. TRANSMISSION
	1 - 2408 112 Gasket, Adapter to Case	GOVERNOR Part No. 2196 9
	3 - 1921 513 Seal, Lever Shaft 1 - 2205 080 Seal, Extension Oil	Consists of:
	1 - 2408 089 Washer, Idler Gear	1 Body, Governor
	Thrust, Frt.	2 - 2125 024 Lock, Body Bolt
	1 - 2408 080 Washer, Idler Gear	4 Bolt, Body
	Thrust, Rr.	2 - 1942 109 Ring, Support Seal or
	1 - 2408 095 Washer, First Speed	Piston 1 - 1636 464 Snap Ring, Weight, Inner
	Gear Thrust	1 - 1636 465 Snap Ring, Weight, Outer
	1 - 6023 561 Washer, Extension Bearing	2 - 1638 461 Snap Ring, Valve Shaft
1112.94	SWITCH PACKAGE.	1 Snap Ring, Body
1-113-24	AUTO. TRANSMISSION	1 - 2124 662 Spring, Governor
	NEUTRAL STARTER Part No. 1704 283	1 - 1556 082 Shaft, Valve
	Consists of:	1 - 2124 663 Valve, Governor
	1 - 1316 849 "O" Ring Mounting	1 - 1636 461 Weight, Governor, Outer
	1 Switch, Neutral Starter	1 - 1636 462 Weight, Governor, Inner
	1 - 1704 482 Washer, Mounting	23-06-15 CATCH PACKAGE, GLOVE
1 110 0	BOTOD BLOWLOD	BOX DOOR LOCK Part No. 2298 6
1-118-6	ROTOR PACKAGE, AUTO, TRANSMISSION	Consists of:
	FRONT OIL PUMP Part No. 2240 302	1 Catch
	Consists of:	2 Spacer
	1 Rotor, Front Oil Pump,	2 - 181 561 Bolt
	Inner	23-14-53 HANDLE PACKAGE,
	1 Rotor, Front Oil Pump,	FRONT DOOR VENT
	Outer	WING Part No. 1954 1
	DOMOD DA GIZAGO	Consists of:
	ROTOR PACKAGE,	1 Handle, Right
	AUTO. TRANSMISSION REAR OIL PUMP Part No. 2196 795	1 Key
	Consists of:	1 - 6000 116 Pin
	1 Rotor, Rear Oil Pump,	1 - 6000 110 Washer
	Outer	1 Spring
	1 Rotor, Rear Oil Pump,	
	Inner	1



B Indicates parts not listed in any previous parts book.

* Indicates change or addition.

CODE	PART NAME AND PART NUMBER	CODE	PART NAME AND PART NUMBER
23-14-53	Cont'd	23-17-2	Cont'd
	HANDLE PACKAGE, FRONT DOOR VENT WING Part No. 1954 111 Consists of: 1 Handle, Left		1 Cylinder, Door, Right 1 Cylinder, Door, Left 1 Cylinder, Tail Gate 2 Keys
	1 Key 1 - 6000 116 Pin 1 - 6000 110 Washer 1 Spring		CYLINDER and KEYS PACKAGE, DOOR, IGNITION and ELECTRIC TAILGATE LOCK Part No. 2291 411 Consists of:
	HANDLE PACKAGE, FRONT DOOR VENT WING Part No. 2167 916 Consists of: 1 Handle, Right		1 Cylinder, Ignition 1 Cylinder, Door, Right 1 Cylinder, Door, Left 1 Cylinder, Tailgate 2 Keys
	1 - 6000 116 Pin 1 - 6000 110 Washer HANDLE PACKAGE, FRONT DOOR VENT		CYLINDER and KEYS PACKAGE, DOOR, IGNITION and MANUAL TAIL GATE LOCK Part No. 2419 183 Consists of:
	WING Part No. 2167 917 Consists of: 1 Handle, Left 1 - 6000 116 Pin 1 - 6000 110 Washer		1 Cylinder, Ignition 1 Cylinder, Door, Right 1 Cylinder, Door, Left 1 Cylinder, Tailgate 2 Keys
	HANDLE PACKAGE, FRONT DOOR VENT WING Part No. 2299 433 Consists of: 1 Handle, Right		CYLINDER and KEYS PACKAGE, DOOR, IGNITION and ELECTRIC TAILGATE LOCK Part No. 2427 116 Consists of: 1 Cylinder, Ignition
	1 - 6022 858 Washer 1 Pin		1 Cylinder, Door, Right 1 Cylinder, Door, Left 1 Cylinder, Tailgate
,	HANDLE PACKAGE, FRONT DOOR VENT WING Part No. 2299 434 Consists of: 1 Handle, Left	23-17-4	2 Keys CYLINDER and KEYS PACKAGE, DECK LID, GLOVE BOX and CENTER ARM REST Part No. *2490 169
	1 - 6022 858 Washer 1 Pin		Consists of: 1 Cylinder, Deck Lid 1 Latch, Glove Box
23-17-2	CYLINDER and KEYS PACKAGE, DOOR and IGNITION Part No. 2161 192 Consists of:	23-17-5	1 - 2490 108 Latch, Arm Rest 2 Keys CYLINDER and KEYS PACKAGE, DECK LID
	1 Cylinder, Ignition 1 Cylinder, Door, Right 1 Cylinder, Door, Left 2 Keys CYLINDER and KEYS		LOCK Part No. 2086 050 Consists of: 1 Cylinder 2 Keys
	PACKAGE, DOOR and IGNITION Part No. 2161 503 Consists of: 1 Cylinder, Ignition		CYLINDER and KEYS PACKAGE, DECK LID LOCK Part No. *2162 613 Consists of:
	1 Cylinder, Door, Right 1 Cylinder, Door, Left 2 Keys		1 Cylinder 2 Keys
	CYLINDER and KEYS PACKAGE, DOOR, IGNITION and MANUAL TAILGATE LOCK Part No. 2162 531 Consists of: 1 Cylinder, Ignition		CYLINDER and KEYS PACKAGE, DECK LID LOCK Part No. 2440 019 Consists of:
	(Pkg. Cont'd)		1 Cylinder 2 Keys



	DADY MAME AND DADY MILLARDS	CODE	PART NAME AND PART NUMBER
CODE	PART NAME AND PART NUMBER	CODE	PARI NAME AND PARI NUMBER
3-17-5	Cont'd CYLINDER and KEYS PACKAGE, DECK LID LOCK Part No. 2440 020 Consists of: 1 Cylinder 2 Keys	23-17-72	CYLINDER and KEYS PACKAGE, TIREWELL COVER LOCK Part No. 2161 61: Consists of: 1 Cylinder 2 Keys
3-17-24	CYLINDER and KEYS PACKAGE, DOOR LOCK Part No. 2086 048 Consists of: 2 Cylinders 2 Keys		CYLINDER and KEYS PACKAGE, TIREWELL COVER LOCK Part No. 2292 05 Consists of: 1 Cylinder 2 Keys
- 45 00	CYLINDER and KEYS PACKAGE, DOOR LOCK Part No. 2161 356 Consists of: 2 Cylinders 2 Keys CYLINDER and KEYS PACKAGE,	23-41-34	REPAIR PACKAGE, ELECTRIC WINDOW LIFT REGULATOR MECHANISM, RIGHT Part No. 2275 14 Consists of: 1 Pinion 1 Washer
9-1 1-00	FLOOR CONSOLE LOCK Part No. 2419 706 Consists of: 1 Latch 2 Keys CYLINDER and KEYS PACKAGE, FLOOR CONSOLE LOCK Part No. 2419 717 Consists of: 1 Latch 2 Keys	23-41-270	1 Wheel REPAIR PACKAGE, ELECTRIC WINDOW LIFT REGULATOR MECHANISM, LEFT . Part No. 2275 14 Consists of: 1 Washer 1 Washer 1 Wheel PINION and CABLE PACKAGE,
3-17-45	CYLINDER and KEYS PACKAGE, MANUAL TAILGATE, TIRE WELL and GLOVE BOX LOCK Part No. 2440 399 Consists of: 1 Cylinder, Tailgate 1 Cylinder, Tire Well 1 Latch, Glove Box 2 Keys		ELECTRIC WINDOW REGULATOR HOUSING, Right Part No. 2166 93 Consists of: 1 Cable, w/Coupling 1 Housing, w/Pinion PINION and CABLE PACKAGE, ELECTRIC WINDOW REGULATOR HOUSING, LEFT Part No. 2166 93 Consists of:
3-17-49	CYLINDER and KEYS PACKAGE, ELECTRIC TAILGATE LOCK Part No. 2161 423 Consists of: 1 Cylinder 2 Keys CYLINDER and KEYS PACKAGE, MANUAL TAILGATE LOCK Part No. 2162 536	23-47-414	1 Cable, w/Coupling 1 Housing, w/Pinion COIL PACKAGE, FRONT SEAT ADJUSTER MAGNETIC. Part No. 1830 29 Consists of: 1 Cap, Cover 1 Coil 1 Cover
	Consists of: 1 Cylinder	23-58-381	ROTOR PACKAGE, TOP

1 - --- Cylinder 2 - --- Keys

CYLINDER and KEYS
PACKAGE, MANUAL
TAILGATE LOCK . . . Part No. 2419 271

Consists of:

1 - --- Cylinder 2 - --- Keys

23-58-381 ROTOR PACKAGE, TOP

LIFT PUMP..... Part No. 2480 448

Consists of:

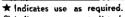
1 - --- Rotor, Inner 1 - --- Rotor, Outer

23-58-388 BOLT PACKAGE, TOP

LIFT RESERVOIR . . . Part No. 2480 444

1 - --- Bolt
1 - --- "O" Ring

1 - ---- Washer



Elindicates parts not listed in any previous parts book. * Indicates change or addition.

Page PK-41

Printed in U.S.A. Prices and specifications subject to change without notice.



CODE	PART NAME AND PART NUMBER	CODE	PART NAME AND PART NUMBER
23-64-240	PIVOT and SCREW PACKAGE, FRONT DOOR VENT WING UPPER, RIGHT Part No. 2216 344 Consists of: 1 Pivot 1 Screw	23-67-16	BRUSH and SPRING PACKAGE, WINDSHIELD WIPER MOTOR Part No. 1627 273 Consists of: 2 Brush 2 Spring
	PIVOT and SCREW PACKAGE, FRONT DOOR VENT WING UPPER, LEFT Part No. 2216 345 Consists of: 1 Pivot 1 Screw		BRUSH and SPRING PACKAGE, WINDSHIELD WIPER MOTOR Part 1752 518 Consists of: 2 Brush 2 Spring
23-67-2	CAM PACKAGE, WINDSHIELD WIPER MOTOR PARKING Part No.*2421 485 Consists of: 1 Cam 1 Release 1 - 1642 029 Retainer, Link 1 - 1770 290 Spring Washer, Drive Link 1 Spring, Parking 1 Washer, Cam Mounting 1 - 1770 289 Washer, Drive Link		BRUSH and SPRING PACKAGE, WINDSHIELD WIPER MOTOR Part No. 2448 265 Consists of: 2 Brush 2 Spring BRUSH and SPRING PACKAGE, WINDSHIELD WIPER MOTOR Part No. 2448 606 Consists of: 2 Brush 2 Spring
23-67-10	WINDSHIELD MOTOR Part No. 2448 264 Consists of: 1 Gasket 1 Gear GEAR and COVER PACKAGE, WINDSHIELD WIPER MOTOR Part No. 2448 267 Consists of:	23-67-164	PLATE and GASKET PACKAGE, WINDSHIELD WIPER SWITCH Part No.*2298 876 Consists of: 1 Gasket, Drive End Cover 1 Plate PLATE and GASKET PACKAGE, WINDSHIELD WIPER SWITCH Part No. 2448 266 Consists of:
	1 Gasket 1 Gear GEAR and COVER PACKAGE, WINDSHIELD WIPER MOTOR Part No. 2448 608 Consists of: 1 Gasket 1 Gear		1 Gasket, Drive End Cover 1 Plate PLATE and GASKET PACKAGE, WINDSHIELD WIPER SWITCH Part No. 2448 266 Consists of: 1 Gasket, Drive End Cover 1 Plate
	GEAR and GASKET, WINDSHIELD WIPER MOTOR Part No. 1879 598 Consists of: 1 Gasket 1 Gear		PLATE and GASKET PACKAGE, WINDSHIELD WIPER SWITCH Part No. 2448 283 Consists of: 1 Contact 1 Gasket, Drive End Cover
	GEAR and GASKET PACKAGE, WINDSHIELD WIPER MOTOR Part No. 2448 282 Consists of: 1 Gasket 1 Gear		PLATE and GASKET PACKAGE, WINDSHIELD WIPER SWITCH Part No. 2448 284 Consists of: 1 Gasket, Drive End Cover 1 Plate

Page PK-42

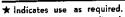
CODE

CODE PART NAME AND PART NUMBER

CODE

PART NAME AND PART NUMBER

23-67-164	Cont'd PLATE and GASKET PACKAGE, WINDSHIELD WIPER SWITCH Part No. 2448 607 Consists of: 1 Gasket, Drive End Cover 1 Plate	24-25-93 VALVE PLATE PACKAGE Part No. 2275 204 Consists of: 1 - 1990 584 Gasket, Valve Head 1 - 1990 598 Gasket, Valve Plate 1 Plate, Valve VALVE PLATE PACKAGE Part No. 2275 205
24-01-6	CONVERSION PACKAGE. Part No. 2448 280 Consists of: 1 - 1551 005 Belt 1 - 2202 876 Belt	Consists of: 1 - 1990 584 Gasket, Valve Head 1 - 1990 598 Gasket, Valve Plate 1 Plate, Valve
	1 - 1881 805 Hose 1 Bolt 1 - 1997 565 Bracket 1 - 1998 587 Spacer 2 Nut 2 Washer CONVERSION PACKAGE. Part No. 2448 623	24-25-154 CRANKSHAFT PACKAGE Part No. 2275 206 Consists of: 1 Crankshaft 1 - 1990 584 Gasket, Cylinder Head 1 - 1377 825 Gasket, Oil Sump 2 - 1990 598 Gasket, Valve Plate 1 - 1377 831 Seal, Bearing Housing 1 Seal, Crankshaft Gas 1 Washer, Thrust
*	Consists of: 4 Bolt 1 Bolt 1 Bracket 2 - 1740 550 Nut 1 Nut	24-25-162 BEARING HOUSING PACKAGE Part No. 2196 315 Consists of: 1 Housing 1 - 1377 831 Seal
	2 Nut 1 - 1999 171 Shroud 1 - 1999 172 Shroud 1 Washer 1 Washer 1 Washer 4 Washer 6 Washer 1 Screw	24-25-246 OIL PUMP PACKAGE . Part No. 2196 306
24-24-23	BLOWER SWITCH ADAPTER PACKAGE . Part No. 2196 336 Consists of: 1 Spring, Control Arm 2 Bushing, Control Arm	Consists of: 1 Gasket 1 Receiver Drier 24-28-64 REPAIR KIT, VACUUM
24-25-2	PISTON RING PACKAGE. Part No. 2275 207 Consists of: 1 Ring 1 - 1377 825 Gasket, Oil Sump 1 - 1990 584 Gasket, Cylinder Head 1 - 1990 598 Gasket, Valve Plate	TUBE Part No. 2448 621 Consists of: 1 Tube, 25 ft.lgh, 3/16" I.D. 30 - 2485 019 Connector REPAIR KIT, VACUUM TUBE Part No. 2448 620
24-25-3	PISTON and CONNECTING ROD PACKAGE Part No. 2275 203 Consists of: 1 Ball, Oil Pressure 1 - 1990 584 Gasket, Cylinder Head 1 - 1990 598 Gasket, Valve Plate 1 - 1377 825 Gasket, Oil, Sump 1 Piston and Connecting Rod 1 Spring, Oil Pressure	Consists of: 1 Tube, 25 ft.lgh, 1/4" I.D. 30 - 2485 020 Connector 24-28-379 DEFROSTER DOOR PACKAGE Part No. 2084 295 Consists of: 1 Clip, Outlet Rod Lever 1 Clip, Outlet Rod 1 Door and Seal
24-25-70	SEAL PACKAGE, CRANKSHAFT GAS . Part No. 1426 501 Consists of: 1 Seal, Crankshaft Gas 1 - 1377 831 Seal, Bearing Housing	1 Lever, Door 1 Nut, Shaft 1 Rod, Door 1 Shaft and Lever 1 Spacer, Shaft



[∃] Indicates parts not listed in any previous parts book.

^{*} Indicates change or addition.

Daga	PK-44
Page	L 17 - 2 2

1963 PASSENGER CAR PARTS CATALOG

ÐΛ	RTS	DΛ	CV	

CODE	PART NAME AND PART NUMBER	CODE	PART NAME AND PART NUMBER
NOTES			
		<u> </u>	
···		·	
		<u></u>	
 		<u></u>	
			
<u> </u>			
<u> </u>			
			· · · · · · · · · · · · · · · · · · ·
т			
			·
	- · · · · · · · · · · · · · · · · · · ·		
<u> </u>		·	
		·	
			
 ·			

